

CITY OF WESTMINSTER

2023 Consolidated Annual Performance and Evaluation Report

December 2023





CR-05 - Goals and Outcomes

Progress the jurisdiction has made in carrying out its strategic plan and its action plan. 91.520(a)

This could be an overview that includes major initiatives and highlights that were proposed and executed throughout the program year.

This Consolidated Annual Performance Evaluation Report (CAPER) covers the City's 2022 CDBG program year from October 1, 2022, through September 30, 2023.

Background:

The 2022 Annual Action Plan (AAP) was filed and accepted by the U.S. Department of Housing and Urban Development (HUD) in August 2022. Staff worked with residents, internal stakeholders and, regional and local partners to identify areas for both continued investment and new application of Community Development Block Grant (CDBG) funding for the program year. The City received an initial allocation of \$585,031 from the U.S. Department of Housing and Urban Development in late 2022. During the second week of August 2022, the Region 8 HUD director notified Westminster that the City was eligible to receive an added \$24,692 in redistributed CDBG funds. Additional funding was added to the base 2022 allocation bringing the total 2022 funding to \$609,723.

Three overarching goals were identified during the development of the Consolidated Plan in 2020 that guide the City's CDBG investments during the five-year planning cycle. The goals are broken out as 1) Administration, 2) Preserve and Expand Affordable Housing, and 3) Infrastructure and Streetscape Improvements.

Changes to the City's projects at the end of 2022 prompted multiple substantial amendments. During the Council acceptance of the AAP, City Council directed that a property originally acquired with Section 108 loan proceeds and repaid using the City's CDBG should be employed as a community open-air event space. This change of use required a substantial amendment to redesignate the national objective for the site from Housing to meeting a Low-and Moderate Area (LMA) Benefit.

Additionally, the City had been asked to contribute \$100,000 of CDBG funds in support of a regional housing navigation center that would provide 25 beds and days services for Westminster's unhoused residents. HUD staff opined that the City was able to use funds to support the regional service and should also amend the 2020-2024 Consolidated Plan to create a new goal for Homelessness Services.

Acceptance of the \$24,692 of redistributed funds also required a substantial amendment for receipt of new funds into the program. HUD provided guidance states:

This discussion is continued in the text attachment to the last question in this section.

Comparison of the proposed versus actual outcomes for each outcome measure submitted with the consolidated plan and explain, if applicable, why progress was not made toward meeting goals and objectives. 91.520(g)

Categories, priority levels, funding sources and amounts, outcomes/objectives, goal outcome indicators, units of measure, targets, actual outcomes/outputs, and percentage completed for each of the grantee's program year goals.

Goal	Category	Source / Amount	Indicator	Unit of Measure	Expected – Strategic Plan	Actual – Strategic Plan	Percent Complete	Expected – Program Year	Actual – Program Year	Percent Complete
Administration	Administration	CDBG: \$	Other	Other	0	0		1	1	100.00%
Fair Housing Action Plan	Affordable Housing	CDBG: \$	Other	Other	0	0				
Homeless Resident Support	Homeless	CDBG: \$	Overnight/Emergency Shelter/Transitional Housing Beds added	Beds	0	0		14	0	0.00%
Homeless Resident Support	Homeless	CDBG: \$	Homelessness Prevention	Persons Assisted	0	64		14	38	271.43%
Infrastructure and Streetscape Improvements	Non-Housing Community Development	CDBG: \$	Public Facility or Infrastructure Activities other than Low/Moderate Income Housing Benefit	Persons Assisted	400	400	100.00%			

LMA Benefitting Community Event Space	Non-Housing Community Development	CDBG: \$	Public Facility or Infrastructure Activities other than Low/Moderate Income Housing Benefit	Persons Assisted	0	0		200	0	0.00%
Preserve and Expand Affordable Housing	Affordable Housing Non-Homeless Special Needs	CDBG: \$	Rental units constructed	Household Housing Unit	200	0	0.00%			
Preserve and Expand Affordable Housing	Affordable Housing Non-Homeless Special Needs	CDBG: \$	Rental units rehabilitated	Household Housing Unit	25	0	0.00%	100	0	0.00%
Preserve and Expand Affordable Housing	Affordable Housing Non-Homeless Special Needs	CDBG: \$	Homeowner Housing Rehabilitated	Household Housing Unit	25	62	248.00%	30	25	83.33%

Table 1 - Accomplishments – Program Year & Strategic Plan to Date

Assess how the jurisdiction's use of funds, particularly CDBG, addresses the priorities and specific objectives identified in the plan, giving special attention to the highest priority activities identified.

From April 2020 through the end of the year, the City was awarded \$873,207 of CDBG-CV funding to address economic and housing impacts directly attributed to the pandemic. These funds were accepted by the City and applied to our CDBG program through a Substantial Amendment to the City's 2019 Annual Action Plan (AAP). In March of 2022, City Council assigned the remaining \$43,703 of CDBG-CV funds to local housing nonprofit partner Almost Home to assist Westminster residents still experiencing Covid-19 impacts with rent and mortgage assistance. Almost

Home was successful in utilizing the balance of funds and the project was closed out in advance of the August 2023 program deadline.

Given the required staff effort to initiate and establish the CDBG-CV projects, the implementation of some 2020 AAP projects was delayed. During the 2021 program year, staff initiated the multi-family preservation project and completed the pedestrian safety project on Hooker Street. As homeowner rehab work also was delayed by pandemic restrictions, the EEHR program has been recovering from a work stoppage between March 2020 and summer of 2021 and exceeded projected production this past year. Given continued supply chain issues and staffing challenges, 2020-2024 Consolidated plan project implementation did not move as quickly as originally planned.

Progress (continued)

In this situation, citizens must be notified of the amount of CDBG funds received, including any additional funds it may receive from a reallocation of CDBG funds. The regulation at 91.220(c)(1) states in part: (1) Federal resources. The consolidated plan must provide a concise summary of the federal resources (including grant funds and program income) expected to be made available. In addition, the language at 91.220(I)(1)(i) states: A jurisdiction must describe activities planned with respect to all CDBG funds expected to be available during the program year, except that an amount generally not to exceed 10 percent of such total available CDBG funds may be excluded from the funds for which eligible activities are described if it has been identified for the contingency of cost overruns. The receipt of additional CDBG funds will require a substantial amendment to notify citizens of the additional amount of CDBG funds received and how those funds will be used. The additional funds may be used for a new activity or added to a previously identified activity. Grantees should consider making a substantial amendment to its Citizen Participation Plan (CPP) at the time of completing the substantial amendment for the reallocation, to ensure compliance with 91.220(c)(1) and 91.220(l)(1)(i), essentially making it clear that the availability of reallocated funds of any amount triggers a substantial amendment. The four substantial amendments were performed in accordance with the City's CPP and submitted to HUD. HUD acknowledged receipt in April 2023.CDBG-CV:HUD allocated \$873,207 in Community Development Block Grant ÿ¢Ã¿Â¿Ã¿Â¿ Covid 19 (CDBG-CV) emergency response funding to the City between April 2020 and September 2020. These funds were designated for critical response support to address the impacts of Covid-19 on the community and included specific instructions for tracking and monitoring to ensure the fund awards did not duplicate other federal relief. The balance of CDBG-CV funds were expended before the federal deadline of August 2023. The final accomplishments for the application of CDBG-CV funds are included in this report. The following CDBG projects provided the following outcomes: The Preserve and Expand Affordable Housing goal had accomplishments under two projects: The Emergency and Essential Home Repair program (EEHR) served 25 households using PY 2019 and PY 2020 funds. The Multi-family Housing Preservation grants program (Housing LIFT) was implemented with support of a consultant familiar with U.S. Department of Housing and Urban Development law and rules to guide development work performed with CDBG funds. Two non-profit affordable housing owners were selected, and their developer contracts were

completed in April 2023. To-date, \$650,000 has been expended on the preservation work. Both projects experienced contracting and weather delays and are still finishing up their redevelopment work. Accomplishments will be reported for these projects when construction is completed, likely on the 2023 CAPER. The LMA Community Event Space was delayed through the summer to complete an environmental assessment. The full assessment was completed in August 2023. The project will be implemented during the first Quarter of 2024 with completion of a Request for Proposals (RFP) for a community event operator and the completion of site preparation that will provide landscaping, fencing and set up the site for community events, food trucks, and farmers market use. Outcomes for this project will be reported when the project is completed, likely during the next program year.

Progress (part 2)

The City's partnership with regional partners creating a homeless service housing navigation center encountered setbacks during the year and the proposed \$100,000 investment is being considered for reprogramming. Staff anticipates that this will require a substantial amendment process in early 2024. The City hopes to reallocate funding during PY 2023 and be able to report accomplishments on the 2023 CAPER.

CR-10 - Racial and Ethnic composition of families assisted

Describe the families assisted (including the racial and ethnic status of families assisted). 91.520(a)

	CDBG
White	57
Black or African American	5
Asian	1
American Indian or American Native	0
Native Hawaiian or Other Pacific Islander	0
Total	63
Hispanic	17
Not Hispanic	46

Table 2 – Table of assistance to racial and ethnic populations by source of funds

Narrative

Please note that the data in Table 2 is broken out by individuals served.

The table above does not include a category for people that identify as "other" or "multiple races" nor does it include racial/ethnic data for activities that had an area-wide benefit, therefore the above table does not necessarily match the number of people served by the CDBG program. Data was taken from the PR-23 Summary of Accomplishments and PR-03 CDBG Activity reports. However, no families assisted identified as "other" or "multiple races".

Additional minority resident assistance and engagement includes:

- 1. The EEHR Program served 25 households using the balance of PY 2019 and PY 2020 funds.
- 2. Almost Home served 38 residents during 2022.

CR-15 - Resources and Investments 91.520(a)

Source of Funds	Source	Resources Made Available	Amount Expended During Program Year
CDBG	public - federal	609,723	915,883

Identify the resources made available

Table 3 - Resources Made Available

Narrative

In PY 2022, the City had \$609,723 in resources available for its housing and community development projects through its annual CDBG allocation. The City expended \$915,883 towards its programs during the program year. Funds expended during the 2022 program year include prior year CDBG funds previously allocated to 2020-2024 Consolidated Plan projects.

Identify the geographic distribution and location of investments

Target Area	Planned Percentage of Allocation	Actual Percentage of Allocation	Narrative Description
			Citywide low/mod
City-Wide	100	100	eligible

Table 4 – Identify the geographic distribution and location of investments

Narrative

20% of the PY2022 CDBG funding was budgeted for administration, and the balance of funds was applied to projects that were in Historic Westminster, Harris Park, and City-wide.

Leveraging

Explain how federal funds leveraged additional resources (private, state and local funds), including a description of how matching requirements were satisfied, as well as how any publicly owned land or property located within the jurisdiction that were used to address the needs identified in the plan.

The City of Westminster's CDBG allocation is complemented by several additional resources. The primary resources are: 1) the City's Capital Improvement Program, which is used for major capital projects; 2) HOME funds, allocated through the Adams County Consortium; and 3) a limited amount of departmental operating funds that may be utilized for certain contract services. In addition, the City utilizes Private Activity Bond (PAB) capacity, which provides roughly \$6 million per year for housing activities.

When requested, the City assigns its PAB capacity to the Colorado Housing and Finance Authority (CHFA) for administration. The City also supports applications by developers for both 4% and 9% Low Income Housing Tax Credits (LIHTC) by contributing through tax and fee rebates. These are negotiated based on specific project needs and administered through Economic Development Agreements (EDA).

The City's 2023 PAB capacity was assigned to the Adams County Public Housing Authority (dba Maiker Housing Partners) in support of their Low-Income Housing Tax Credit (LIHTC) application to construct 70 units of affordable housing. This was the second PAB assignment to this project. The proposed multi-family property will focus on families with disabilities and includes a Head Start program that will occupy a section of the main-floor commercial-retail area. The project is still working through the City's land use review process.

An additional housing development has been filed for City approval on the property adjacent to the Maiker development described above. Both proposed developments are part of a large master-planned community known as Uplands. The Uplands filing is required to provide at least 300 units of affordable housing before the master-development is 50 percent complete Both the Maiker property and the St. Charles property will satisfy this requirement.

Both the Maiker proposed development and the St Charles development will be supported Low Income Housing Tax Credits (LIHTC), and both developers have extended their land use-restriction agreement (LURA) under their LIHTC contract with CHFA to maintain affordability for 35 years.

One additional affordable for-sale townhouse project has been filed with the City by Elevations Community Land Trust. The proposed development is in the Bradburn neighborhood in northcentral Westminster. The Bradburn neighborhood was designed as a new-urbanist walkable community with significant access to stores and dining. This development will provide 29; two-to-four-bedroom townhomes for residents earning up to 80% Area Median Income. The City is working closely with the developer to support their application and fund assembly and will provide gap financing.

CR-20 - Affordable Housing 91.520(b)

Evaluation of the jurisdiction's progress in providing affordable housing, including the number and types of families served, the number of extremely low-income, low-income, moderate-income, and middle-income persons served.

	One-Year Goal	Actual
Number of Homeless households to be		
provided affordable housing units	0	0
Number of Non-Homeless households to be		
provided affordable housing units	130	25
Number of Special-Needs households to be		
provided affordable housing units	0	0
Total	130	25

Table 5 – Number of Households

	One-Year Goal	Actual
Number of households supported through		
Rental Assistance	0	0
Number of households supported through		
The Production of New Units	0	0
Number of households supported through		
Rehab of Existing Units	130	25
Number of households supported through		
Acquisition of Existing Units	0	0
Total	130	25

Table 6 – Number of Households Supported

Discuss the difference between goals and outcomes and problems encountered in meeting these goals.

The activities that support these goals are broken out by Homeowner Rehabilitated (EEHR) and Rental Units Rehabilitated (Housing LIFT). The activities project completion of 100 Rental Housing Units and 30 Homeowner Household Housing Units.

Goals completed:

Homeowner Housing Units: 25 owner-occupied households assisted

1252 - Emergency and Essential Home Repair Program - Jefferson County PHA (8)

1262 - Emergency and Essential Home Repair Program - Brothers Redevelopment, Inc (17)

1263 - Emergency and Essential Home Repair Program - Foothills Regional Housing (0) None reported yet

Housing LIFT Rental Units: 0

1266 - Housing Lift - East Bay Senior Housing Brothers Redevelopment (0) None reported yet, activity is still open.

1267 - Housing Lift - Westchester Apts. - Maiker Housing Partners (0) None reported yet, activity is still open.

These two contracts will be completed during the first half of 2024 and will be reported in the 2023 CAPER.

A substantial amendment filed during PY22 added Homeless Servies as a CDBG goal to the 2020-2024 Consolidated Plan. This was requested by HUD to streamline reporting tied to the Regional Housing Navigation Services project.

Staff determined to establish a grant program and provide needed CDBG funds to ensure the properties are healthy and safe, and able to continue to serve LMI residents for decades to come. Since 2020, the launch of the multi-family housing preservation grant program was placed on hold while the non-profits analyzed the property needs and evaluated access to general contractors and construction support that was limited during the pandemic. The project has been implemented under the title Housing LIFT and the two selected property owners are now under construction. The projects will preserve 100 units of multifamily and senior housing for Westminster residents.

Discuss how these outcomes will impact future annual action plans.

The City's past CDBG-funded projects have focused on community needs, such as aging housing stock and infrastructure. Past projects also include development of a local senior center, streetscape improvements, and supplementing efforts to cultivate a historic arts district in a low- and moderateincome neighborhood. The activities and projects proposed in the 2022 AAP and the goals for the fiveyear planning period continue to promote the most efficient and effective use of CDBG funds, while also investing in neighborhood improvements that support pedestrian safety and access, along with preserving and expanding the supply of affordable housing.

CAPER

The City's CDBG program history and past investments, coupled with input gathered through the citizen participation process, guided the development of the goals and objectives for the 2020-2024 Consolidated Plan. Goals and objectives were written to be broad enough to include a wide array of projects and activities.

City staff consults with and engages residents and regional partners to coordinate project planning and benchmark realized benefits from CDBG investments. During the work to set up the City's 2022 Annual Action Plan (AAP), City Council directed staff to work with the Harris Park residents to evaluate alternative uses for the property held at West 73rd Avenue and Lowell Boulevard. Staff convened four neighborhood meetings, involving over 80 residents. Spanish translation of meeting materials and an interpreter was provided, allowing over a dozen local Latino residents to participate in the planning discussions. The workgroup participants identified the opportunity to landscape the now cleaned parcel for use as an open-air community event space, where grocery trucks, farmers markets, art festivals and local swap meets may be held. The City performed a substantial amendment and change of use for the property in December 2022.

Both residents and local non-profit leaders have stepped up to help program the site to benefit area residents. The City will go out to bid to select a site-operator to work with area residents and local businesses to program the use of the site. Staff will reconvene the residents to overview the upcoming site planning process and implement a community space by May 2024.

Include the number of extremely low-income, low-income, and moderate-income persons served by each activity where information on income by family size is required to determine the eligibility of the activity.

Number of Households Served	CDBG Actual	HOME Actual
Extremely Low-income	15	0
Low-income	2	0
Moderate-income	8	0
Total	25	0

Table 7 – Number of Households Served

Narrative Information

Homeowner Housing Units: 25 owner-occupied households assisted

1252 - Emergency and Essential Home Repair Program - Jefferson County PHA (8)

1262 - Emergency and Essential Home Repair Program - Brothers Redevelopment, Inc (17)

During PY 2022 the EEHR program served 25 households, of which 10 were female head of household, and most of the residents served were elderly. Fifteen (15) of the households served qualified as Extremely Low-Income, two qualified as Low-Income, and eight were Moderate-Income.

The EEHR program is a flagship housing assistance program that has served Westminster residents since 2010. City leadership hears from residents who have been served by EEHR grants that this investment made a critical difference in their home safety and allowed them to make repairs they would not have been able to afford without this program. The Program works with two subrecipient contractors: Brothers Redevelopment, Inc. (BRI) serves City residents in Adams County; and Foothills Regional Housing (formerly the Jefferson County Housing Authority) handyman program serves City residents in Jefferson County.

The City promotes the EEHR program through press and strategic media announcements, promotion with non-profit partners, and through the City's social media campaigns and website. The web-based information is available in both English and Spanish. The City has also published information about the program in the City's utility billing inserts mailed to customers throughout the City.

Recent public notice of the availability of assistance through EEHR has prompted a significant increase in applications. CDBG staff and the staff at the City's two subrecipient contractors are working to devise a process to accept and process a higher level of applications than has been experienced since the 2020 slow-down. The City is evaluating a policy update that will include an increase to the individual grant amount. This information will be covered in the 2023 CAPER.

CR-25 - Homeless and Other Special Needs 91.220(d, e); 91.320(d, e); 91.520(c)

Evaluate the jurisdiction's progress in meeting its specific objectives for reducing and ending homelessness through:

Reaching out to homeless persons (especially unsheltered persons) and assessing their individual needs

The City has a full-time staff member who focuses on issues surrounding low-income community members, including people experiencing homelessness (PEH). During the second quarter of 2020 the City hired a full-time Homeless Navigator to provide direct outreach to unsheltered individuals and families. In June 2022, a second full-time Navigator was hired to better meet the needs of people experiencing homelessness. Since 2022, over one-hundred unhoused residents have been served and have been placed in permanent housing. During that same time, more than 1,000 hotel stays were provided to those who were medically fragile, in need of a non-congregant shelter on a severe weather night, or in need of stabilization while waiting to get into a more permanent housing.

During PY2022, the Navigators held 3 Department of Motor Vehicle events with 101 people receiving identification needed to apply for benefits along with 11 resource fairs where 204 people were able to directly connect to an average of seven service providers. In addition, they permanently housed 21 households and provided more than 3,500 hotel stays as non-congregant shelter and/or bridge housing. The City also provides move-in assistance, rental assistance and -- when needed -- security deposits to assist people with vouchers who do not have enough saved up to remove that last barrier to housing. In addition, during PY2022, the Navigators held 3 Department of Motor Vehicle events with 101 people receiving identification needed to apply for benefits along with 11 resource fairs where 204 people were able to directly connect to an average of seven service providers. In addition, they permanently housed 21 households and provided more than 3,500 hotel stays as non-congregant shelter and/or bridge housing.

The City of Westminster is a voting member of the Metro Denver Homeless Initiative (MDHI) Continuum of Care, with a staff member serving on three of its nine regional committees. The City also partners with all the jurisdictions in both Adams and Jefferson Counties.

The City supports the regional non-profit service providers applications for Emergency Solutions Grants (ESG) and works closely with ESG service providers to coordinate services for residents. The City has been working with local non-profit and public housing partners to connect people in need of emergency rental assistance and Emergency Housing Vouchers (EHV) to both prevent or resolve homelessness on an individual basis.

Addressing the emergency shelter and transitional housing needs of homeless persons

The City provides hotel stays for people experiencing homelessness as well as works closely with other

service providers to connect individuals and families to available transitional housing. The City's Homeless Navigators have resources to provide severe weather sheltering for individuals and families who are found out-of-doors on severe weather nights. Severe weather is defined as nights with temperatures below freezing and/or with precipitation and freezing temperatures. With the support of the City's homeless assistance staff team, the City has established partnerships with three area motels to provide rooms for unhoused residents discovered outdoors during severe weather. The City also refers PEH to Adams County's emergency weather shelters in hotels or the Severe Weather Shelter Network of non-congregant shelters as part of regional partnerships.

The Homeless Navigators have been working with local non-profit and public housing partners to connect people in need of rapid re-housing programs to help homeless individuals.

Helping low-income individuals and families avoid becoming homeless, especially extremely low-income individuals and families and those who are: likely to become homeless after being discharged from publicly funded institutions and systems of care (such as health care facilities, mental health facilities, foster care and other youth facilities, and corrections programs and institutions); and, receiving assistance from public or private agencies that address housing, health, social services, employment, education, or youth needs

The City actively advertised the Emergency Rental Assistance Funds available to prevent evictions from COVID-19. The City also participates in funding with all the jurisdictions in Adams County and the City and County of Broomfield, free tenant-landlord legal assistance for low-income community members.

The City Navigators utilize the Homeless Management Information Software (HMIS) provided by the Continuum of Care (CoC) to better serve people experiencing homelessness. As the Navigator position and program is funded only through local tax dollars, it is not a program required by HUD. Instead, the City does so to make service referrals as seamless and useful as possible for the sake of the people experiencing homelessness. When warranted, the Vulnerability Index-Service Providers Decision-Making Tool (VI-SPDAT) is conducted by the Navigator as well.

The Homeless Navigator receives referrals from probation officers of the municipal Court as people are released from jail or prison when experiencing homelessness. Increasingly, the Navigator has also worked with social workers in hospitals as patients were being discharged while experiencing homelessness. Hotel rooms or diversion strategies are sought by the Navigator, ensuring no one has been released to literal homelessness while medically fragile. The Navigator also works closely with the Police Department's Mental Health Co-Responders to find the best option for placement for those experiencing homelessness and in need of behavioral health support.

While the City does not have congregate shelter facilities within it, the City continues to identify and work with regional partners to provide transitional housing for homeless families. The Homeless Navigator staff has provided increased visibility and efficacy in the City's effort to assist individuals and families in need of housing.

Helping homeless persons (especially chronically homeless individuals and families, families with children, veterans and their families, and unaccompanied youth) make the transition to permanent housing and independent living, including shortening the period of time that individuals and families experience homelessness, facilitating access for homeless individuals and families to affordable housing units, and preventing individuals and families who were recently homeless from becoming homeless again

In the Denver Metro Area, most of the services targeted to assist persons who are homeless and with HIV/AIDS are provided through the State of Colorado and non-profits mostly located in central Denver. A limited number of non-profits serve the Westminster community, but their shelter facilities are not located within the City's boundaries. These non-profits serve PEH and/or those who are at risk of being homeless with services such as food, clothing, rent and utility assistance, and a small number of emergency shelter beds.

In May 2021, elected officials across the region – including those of the City -- committed to participating in the MDHI-wide Built for Zero (BfZ) Initiative, focusing on reaching functional zero for veterans experiencing homelessness. Since then, the City's Navigators have been attending weekly BfZ case conferencing calls to ensure the target is achieved in both Adams and Jefferson Counties.

CR-30 - Public Housing 91.220(h); 91.320(j)

Actions taken to address the needs of public housing

The City is served by two public housing authorities (PHA): Maiker Housing Partners (formerly the Adams County Housing Authority) and Foothills Regional Housing (formerly the Jefferson County Housing Authority). Neither of these partner PHA's own any traditional federal public housing. All the properties the two PHA's own and operate have either been converted through Section 18 disposition or, have been developed and supported through a mix of federal and state tax credits, loans, and grant programs.

The City actively partners with each PHA's development team to support applications for financing and to provide added resources to address preservation, construction, and development needs. The 2020-2024 CDBG Consolidated Plan formalized programs that will provide CDBG funding for the development of affordable housing site improvements and the preservation of affordable multi-family housing.

The preservation of affordable multi-family housing program, Housing LIFT was implemented during PY22 with two multi-family property applicants. One of these is owned and managed by Maiker Housing Partners. Maiker received a \$500,000 grant to perform significant rehabilitation and upgrades. Foothills Regional Housing has asked to apply for the next round of Housing LIFT grant funds to perform a similar level of rehab on a property they operate at 88th and Sheridan Blvd.

The second Housing LIFT project funded during the programs first year is owned and operated by BRI, Inc. This property also received a \$500,000 grant to replace all windows in 80 apartments. This senior property is 100 percent occupied by tenants with Housing Choice Vouchers (HCV/Section 8.)

The City refers residents seeking housing vouchers and/or subsidized housing to both of our local PHAs. City staff also promotes and participates in community education programming for our residents to strengthen local understanding of the roles the PHA's play in providing affordable housing.

The City has a program that works with local public housing authorities to provide high-efficiency water fixture upgrades. The new fixtures are EPA WaterSense certified models that use at least 20% less water than the current industry standard with the same or better level of service. The pilot program began with properties owned and operated by Maiker Housing Partners and has reached out to Foothills Regional Housing to expand the service. The project provides significant water and sewer savings for the PHA's while helping the City conserve water resources.

Additionally, the City's Sustainability Team provides grants to further educate and support low- and moderate income renters to manage and control the energy costs and environmental impacts. Staff works with local non-profits and property manager to provide high-efficiency lightbulbs and appliance standards to guide investments and practices that conserve energy and save money for LMI residents.

Actions taken to encourage public housing residents to become more involved in

management and participate in homeownership

Maiker hired and placed a Resource Navigators to assist residents in multiple properties. The Navigators strengthen communication and information-sharing between residents and provide connections to other community resources. Orchard Crossing, a project-based Section 8 property with 70 apartments has been served by a Resource Navigator since 2020. This staff person went door-to-door during the pandemic to help residents apply for housing and food assistance programs.

During PY2022, Maiker expanded their staffing to include three full-time Community Navigators and three Resource Navigators who will support a Community Council comprised of ambassadors from each managed property. The Community Council meets quarterly to advise management and work collaboratively.

Also, in PY2022, the community navigators branched out of the PHA properties to work with residents throughout Historic Westminster. Growing Home, an area non-profit providing services and resources to strengthen LMI families, provided additional staff support to increase access for navigators to meet and network while assisting local families in need of added services. The City participated in two community forums to provide the navigators with information to help residents with landlord-tenant and rental assistance questions.

Historic Westminster service providers and residents have been working to address regional food security, as local grocery outlets closed during the pandemic. Growing Home operates the largest food pantry in the City of Westminster and has been instrumental in bridging needed food security and housing advocacy for area residents during the past two years. Maiker Housing Partners also contracts with a mobile grocery service (grocery truck) to serve area residents.

Foothills Regional Housing continues to increase community engagement and convenes their Housing Choice Voucher (HCV) clients for targeted focus group-level discussions when looking for input on service and housing development proposals.

Community Resources and Housing Development Corporation (CRHDC), a HUD-certified Community Housing Development Organization (CHDO) located in Westminster, offers pre-and post-purchase homebuyer education, financial fitness counseling, foreclosure counseling and prevention, real estate services, and lending through Colorado Housing Enterprises, a Community Development Financial Institution (CDFI). These workshops are provided to public housing residents and are sometimes held in meeting rooms at local PHA properties.

The Denver Metro Fair Housing Center, Maiker Housing Partners, and Foothills Regional Housing also provide information to Adams County and Jefferson County residents about fair housing through one-one counseling sessions and workshops for foreclosure prevention, rental responsibilities, subsidy program briefings, and resident services.

A copy of Homebuyer Assistance guidance provided on the City's webpage is included in the Citizen Participation attachments.

Actions taken to provide assistance to troubled PHAs

The City does not have any troubled PHAs.

CR-35 - Other Actions 91.220(j)-(k); 91.320(i)-(j)

Actions taken to remove or ameliorate the negative effects of public policies that serve as barriers to affordable housing such as land use controls, tax policies affecting land, zoning ordinances, building codes, fees and charges, growth limitations, and policies affecting the return on residential investment. 91.220 (j); 91.320 (i)

The City's 2040 Comprehensive Plan was adopted in April 2023. In coordination with the Comprehensive Plan update, staff is moving forward to rework and update development codes and standards. City staff have been working to keep the relationship of neighborhood character, land use and the cost of housing development a central consideration of this work. The 2040 Comp plan and the associated code update provides opportunities for focus areas and some neighborhoods to utilize alternative housing product types (e.g., accessory dwelling units, duplex properties) and increased density.

The City submitted a commitment to the State of Colorado to access the recently established Proposition 123 (Prop 123) affordable housing fund. Starting in 2024, the State estimates that Prop 123 will generate approximately \$350M of funds to address the State's affordable housing needs. This commitment requires the City to approve building permits to develop a minimum of 288 new affordable housing units by December 2026. The filing action allows developers working in the City to apply for an access the state housing funds.

City staff work closely with affordable housing developers and when able, provides financial assistance, typically in the form of development fees and use tax rebates to help close demonstrated funding gaps.

City staff works through state and regional legislative efforts to advance public policy to encourage the development and preservation of affordable housing for both rental and homeownership options. This is done through membership activity with Housing Colorado, efforts to support Maiker Housing Partners advocacy in support of federal and state programs, and legislative review and lobbying efforts performed on behalf of the City.

At the time of this report, the City is nearing completion of an updated Housing Needs Assessment. This information will be used to inform policy and consequent code updates in the coming year.

Actions taken to address obstacles to meeting underserved needs. 91.220(k); 91.320(j)

The City participates in several regional efforts to collaboratively identify and determine approaches to both serve residents that are experiencing obstacles attaining housing and to work with residents to obtain temporary support for emergency needs. City staff participates in the Jefferson County Homeless Navigator services program and spearheads bi-annual community outreach to conduct the Point-in-Time (PIT) homeless census and build the data and strategies to harness resources to apply to this work. Additionally, the City provides targeted assistance for residents who are unable to pay their water bill. The City provides both temporary payment assistance of up to \$180 and a Hardship application process for individuals or families who have experienced loss of income or due to a medical emergency.

Actions taken to reduce lead-based paint hazards. 91.220(k); 91.320(j)

The City directly addresses lead-based paint (LBP) hazards and increases access to housing without LBP hazards through its EEHR program. For the City's home rehabilitation program, administered jointly by Foothills Regional Housing and Brothers, projects are generally limited to \$5,000 in hard costs. All projects that are not exempted from HUD's LBP regulations must meet HUD's under \$5,000 threshold requirements, which are as follows:

- 1. Notice to homeowners
- 2. Provision of pamphlet entitled "The Lead Safe Certified Guide to Renovate Right"
- 3. Paint testing of surfaces to be disturbed or presumption of LBP if the area to be disturbed exceeds the minimal ("de minimus") area*
- 4. Safe work practices as part of rehabilitation for all projects that exceed the minimal ("de minimus") area*
- 5. Repair any paint that is disturbed
- 6. Clearance after the work and before re-occupancy if exceeding the ("de minimus") area*

*The minimal ("de minimus") area - safe work practices and clearance is not required when maintenance or hazard reduction activities do not disturb painted surfaces that total less than 20 square feet on exterior surfaces, two square feet in any one interior room or space, or ten percent of the total surface area on an interior or exterior type of component type with a small surface (e.g., windowsills, baseboards, and trim).

In special circumstances, emergency repairs involving safety may be allowed at slightly higher costs than the standard \$5,000 maximum per property. In these cases, City subrecipients Foothills Regional Housing and Brothers must comply with HUD regulations governing rehabilitation work with costs between \$5,000 and \$25,000. This level of expenditure triggers all six steps noted above, along with the additional requirements to perform a risk assessment and interim controls, as described in 24 CFR §35 Subpart J.

Actions taken to reduce the number of poverty-level families. 91.220(k); 91.320(j)

The City continues to work with both the Adams 12 and Westminster Public Schools districts to link families to opportunities in the city for both youth and parent engagement programs.

City Parks, Recreation and Library (PRL) staff have been working with a parent council in Historic Westminster since 2016 in the implementation of a parks planning process. The ongoing connection to the primarily Spanish-speaking parent council has created additional access to community resources and

opportunities. This initial work group has now evolved to include a larger group of networked, Spanishspeaking household who participate in many city and local-non-profit planning processes. This year, the community navigator network focused on training and information updates to assist low- and- moderate income residents.

Parks, Recreation, and Libraries (PRL) staff also expanded the recreation scholarship program by allowing for an unlimited number of people to apply and receive up to 90% discounts on any recreation program offered. Staff removed barriers to the scholarships by not requiring proof of need.

Actions taken to develop institutional structure. 91.220(k); 91.320(j)

During PY 2020, the City implemented a strategic hiring freeze in response to the Covid-19 pandemic. As a result, the City's Economic Development Department had severe staff shortages during PY 2020 and into PY 2021. PY2021 work planning mainly focused on the completion and monitoring for CDBG-CV funded activities. Given continued staffing shortages during PY2021, CDBG work programs have recently resumed focus on 2020-2024 Con Plan implementation and AAP projects. The Economic Development Department is currently in the process of recruiting and staffing vacant positions to effectively implement the CDBG programs and activities as well as support the development of affordable housing in the City.

City staff participates in the Denver Metro CDBG Users group. This group convenes all Region VIII CDBG entitlement jurisdictions quarterly to share resources and shape "best practice" information to improve upon our community development efforts.

City Council accepted the City's 2020-2024 Consolidated Plan in November 2020. The process to gather community input and develop the plan involved investigative effort to determine community needs and various measures of economic vitality. This process also identified areas where the City will need to continue efforts to educate and engage the community to address inequities.

Internally, the City continues to provide educational information regarding affordable housing initiatives and the City's application of CDBG funding to address housing and revitalization needs. Staff supports internal planning and development discussions regarding local housing needs and initiatives and seeks to educate colleagues on regional activities affecting the City's housing inventory and housing costs. Assembling this information and telling the story of housing need and what is available in our local market has helped make the City's affordable housing challenges more transparent.

The City's updated Housing Needs Assessment (HNA) is in draft review and will be accepted by City Council in early 2024. The HNA will be used to inform policy and guide development to address identified gaps and support the City's affordable housing goals.

Actions taken to enhance coordination between public and private housing and social service agencies. 91.220(k); 91.320(j)

The Resiliency Division of the City's Economic Development Department administers the City's CDBG program and partners with affordable housing developers, both private and public. In this role, City staff coordinate with developers seeking support for LIHTC applications or other state and regional funding sources. Additionally, in certain instances, the City will provide direct financial support to close identified funding gaps and promote the financial feasibility of affordable housing projects.

City staff is working with Maiker Housing Partners on their redevelopment planning efforts for properties held in the Westminster Station TOD and provide support for their applications for potential state and regional funding opportunities. Maiker currently is working on a land use proposal to develop 70-units of affordable housing at West 86th Avenue and Federal Boulevard.

St. Charles Town Company, a private developer, has also applied for a new 247-unit multi-family development adjacent to the proposed Maiker proposal, described above.

Foothills Regional Housing has initiated planning and financial analysis to redevelop and expand an aging affordable housing community located in southwest Westminster. Staff look forward to partnering with and supporting Foothills Regional Housing as they consider this redevelopment project.

Identify actions taken to overcome the effects of any impediments identified in the jurisdictions analysis of impediments to fair housing choice. 91.520(a)

The City of Westminster employs three rental housing inspectors who work daily with individuals living in multi-family housing throughout the city. This staff has been trained in Fair Housing requirements and carry with them materials to help residents gain access to information to determine if they are encountering discrimination under Fair Housing.

Additional support for individuals experiencing housing discrimination is provided through a weekly free Landlord—Tenant Legal Clinic that is co-sponsored by the City of Westminster and Adams County. The clinic is hosted in multiple public facilities each week and is available by both appointment and drop in.

The City is included in the updated Analysis of Impediments (AI) plan created for the Adams County HOME consortium. This AI plan was filed with the Adams County 2020-2024 Consolidated Plan.

CR-40 - Monitoring 91.220 and 91.230

Describe the standards and procedures used to monitor activities carried out in furtherance of the plan and used to ensure long-term compliance with requirements of the programs involved, including minority business outreach and the comprehensive planning requirements

Management, oversight, and monitoring of the CDBG program is performed by the City's Department of Economic Development. Adams County Department of Community & Economic Development manages and monitors the HOME program. The City is committed to taking all appropriate steps, as outlined by HUD, to assure compliance with applicable laws, procedures, and eligibility requirements. CDBG funds are disbursed by the City's Finance Department. City staff perform the following activities to maintain compliance for the various programs and projects:

- Environmental review of CDBG projects
- Davis-Bacon Wage determination of individual projects and applicable compliance requirements
- Davis-Bacon Semi-Annual Reports
- Minority Business Enterprise (MBE) reports
- Program Action Plan submission
- Consolidated Annual Performance Evaluation Report (CAPER)
- Integrated Information Disbursement System (IDIS) reporting and maintenance
- Maintaining the CDBG rate of expenditure to comply with HUD spending goals
- Federal Cash Transaction Quarterly Report submissions
- City staff's program compliance calendar
- Project site visits to compare reported activity with actual accomplishments.

Project monitoring is also performed in the contract management process to ensure grantees are performing as required by the subrecipient agreements and other contracting documents. Both Economic Development staff and the City's Finance and Grants Coordinator review materials submitted by subrecipients and developer-grantees when invoices are presented and match performance to the contracted requirements. The City's CDBG program was included in the City's 2021 external audit performed in February – April of 2022. The external auditor had no findings for the CDBG fiscal management and complimented staff in the final report delivered to the City Council.

Citizen Participation Plan 91.105(d); 91.115(d)

Describe the efforts to provide citizens with reasonable notice and an opportunity to comment on performance reports.

The CAPER was posted to the City's CDBG web page on December 4, 2023. Information regarding how to access and provide input on the report was published in the weekly newspaper of record, distributed to area stakeholders enrolled in an email list, and released via the City's Social Media on Facebook and X (formerly Twitter.)

The 2022 CAPER was provided to the public for review as required by the current Citizen Participation Plan (CPP) filed and accepted by HUD with the City's 2020-2024 Consolidated Plan.

The DRAFT 2022 CAPER was posted on Monday, December 4, 2023, through December 19, 2023. Regional partners, city residents and businesses were informed of the opportunity to review and comment via email and social media posts.

A copy of the City's published newspaper notice and affidavit, as well as all social media posts are included in the attached Citizen Participation appendix.

COMMENTS: No comments or inquiries regarding the CAPER were received by the time of this report filing.

CR-45 - CDBG 91.520(c)

Specify the nature of, and reasons for, any changes in the jurisdiction's program objectives and indications of how the jurisdiction would change its programs as a result of its experiences.

The PY 2022 CAPER is the fourth year of the City's 5-Year 2019-2023 Consolidated Plan and there were no changes made to the City's priorities and goals in the program year. The priorities and goals from the 5-Year plan and the Strategic Plan continue to be the basis of the City's CDBG program. If at any point in the future the City determines there is a need to revise objectives identified in the Annual Action Plans or the Consolidated Plan, the City will follow amendment procedures to the plans and any citizen participation requirements as a result of the amendment.

Does this Jurisdiction have any open Brownfields Economic Development Initiative (BEDI) grants?

No

[BEDI grantees] Describe accomplishments and program outcomes during the last year.

CR-45 - CDBG 91.520(c)

Specify the nature of, and reasons for, any changes in the jurisdiction's program objectives and indications of how the jurisdiction would change its programs as a result of its experiences.

The PY 2022 CAPER is the fourth year of the City's 5-Year 2019-2023 Consolidated Plan and there were no changes made to the City's priorities and goals in the program year. The priorities and goals from the 5-Year plan and the Strategic Plan continue to be the basis of the City's CDBG program. If at any point in the future the City determines there is a need to revise objectives identified in the Annual Action Plans or the Consolidated Plan, the City will follow amendment procedures to the plans and any citizen participation requirements as a result of the amendment.

Does this Jurisdiction have any open Brownfields Economic Development Initiative (BEDI) grants?

No

[BEDI grantees] Describe accomplishments and program outcomes during the last year.

CR-58 – Section 3

Identify the number of individuals assisted and the types of assistance provided

Total Labor Hours	CDBG	HOME	ESG	HOPWA	HTF
Total Number of Activities	0	0	0	0	0
Total Labor Hours	0				
Total Section 3 Worker Hours	0				
Total Targeted Section 3 Worker Hours	0				

Table 8 – Total Labor Hours

Qualitative Efforts - Number of Activities by Program	CDBG	HOME	ESG	HOPWA	HTF
Outreach efforts to generate job applicants who are Public Housing	0				
Targeted Workers	-				
Outreach efforts to generate job applicants who are Other Funding Targeted Workers.	0				
Direct, on-the job training (including apprenticeships).	0				
Indirect training such as arranging for, contracting for, or paying tuition for, off-site training.	0				
Technical assistance to help Section 3 workers compete for jobs (e.g., resume assistance, coaching).	0				
Outreach efforts to identify and secure bids from Section 3 business concerns.	0				
Technical assistance to help Section 3 business concerns understand and bid on contracts.	0				
Division of contracts into smaller jobs to facilitate participation by Section 3 business concerns.	0				
Provided or connected residents with assistance in seeking employment including: drafting resumes, preparing for interviews, finding job opportunities, connecting residents to job placement services.	0				
Held one or more job fairs.	0				
Provided or connected residents with supportive services that can provide direct services or referrals.	0				
Provided or connected residents with supportive services that provide one or more of the following: work readiness health screenings, interview clothing, uniforms, test fees, transportation.	0				
Assisted residents with finding child care.	0				
Assisted residents to apply for, or attend community college or a four year educational institution.	0				
Assisted residents to apply for, or attend vocational/technical training.	0				
Assisted residents to obtain financial literacy training and/or coaching.	0				
Bonding assistance, guaranties, or other efforts to support viable bids from Section 3 business concerns.	0				
Provided or connected residents with training on computer use or online technologies.	0				
Promoting the use of a business registry designed to create opportunities for disadvantaged and small businesses.	0				
Outreach, engagement, or referrals with the state one-stop system, as designed in Section 121(e)(2) of the Workforce Innovation and Opportunity Act.	0				

Table Q. Qualitative Efforts Number			
Other.	0		

 Table 9 – Qualitative Efforts - Number of Activities by Program

Narrative

HUD made effective on October 29, 2020 a Final Rule, which set new benchmarks for Section 3 under 24 CFR 75. The purpose of Section 3 is to establish more economically sustainable communities by ensuring that employment and other economic opportunities generated by Federal assistance, such CDBG development programs are directed towards very low- and low-income persons to the greatest extent possible. The program in particular attempts to provide these economic opportunities to those who are recipients of the Federal assistance. The Final Rule changes tracking the number of qualified new hires in Section 3 projects, to tracking the total labor hours worked by qualified Section 3 workers.

The benchmark for Section 3 workers was set at 25 percent or more of the total number of labor hours worked by all workers on a Section 3 project. The benchmark for Targeted Section 3 workers was set at 5 percent or more of the total number of labor hours worked by all workers on a Section 3 project.

Section 3 activities cover housing rehab/construction and public improvement construction activities assisted under HUD grant programs that provide housing and community development financial assistance that exceeds a threshold of \$200,000 per activity. A \$100,000 activity threshold applies to grants under HUD's Lead Hazard Control and Healthy Homes programs. In PY 2022, there were no activities that were subject to the Section 3 reporting threshold.

Attachment

2022 CAPER Citizen Participation Attachments

City of Westminster

To whom it may concern:

To meet the requirements of citizen participation for the City of Westminster's 2022. Consolidated Annual Performance and Evaluation Report (CAPER), the City gave notice that the proposed plan was available for a 15-day public comment period to allow for public review of the report. The following is a summary of efforts:

PUBLIC COMMENT PERIOD: The City held a public review period to allow for comments on the draft 2022 CAPER. The public review period was held for 15 days beginning December 4, 2023 to December 19, 2023 in accordance with HUD guidelines. The plan was available on the City's website. Written comments could be submitted under Current CDBG Notifications at westminstereconomicdevelopment.org/housing/cdbg or could be emailed to CDBG@westminsterco.gov or by voicemail at (303)658-2414.

There were no comments made on the plan during the public comment period.

Sincerely.

Stephanie Troller, Economic Resilience Manger

<u>12 19 23</u> Date

Colorado Community Media 750 W. Hampden Ave. Suite 225 Englewood, CO 80110

> AFFIDAVIT OF PUBLICATION

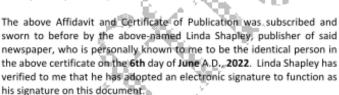
State of Colorado } County of Arapahoe }ss

This Affidavit of Publication for the Westminster Window, weekly newspapers, printed and published for the County of Adams, State of Colorado, hereby certifies that the attached legal notice was published in said newspaper once in each week, for <u>1</u> successive week(s), the last of which publication was made on the **November 30, 2023**, and that copies of each number of said paper in which said Public Notice was published were delivered by carriers or transmitted by mail to each of the subscribers of said paper, according to their accustomed mode of business in this office.

Luba CSa

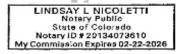
For the Westminster Window

State of Colorado } County of Arapahoe } ss



Lindsay L. Nicoletti Notary Public

My commission ends February 22, 2026



First Publication: November 30,, 2023 Last Publication: November 30, 2023 Publisher: Westminster Window



CAPER



The City welcomes questions and comments from residents about the annual performance review by email at: CDBG@westminsterco.gov, or by voicemail at (303) 658-2414.

🕲 Dis - CPD Gente wasoninspersonamiodevelopment.org/housing/cdbg/ insighted hours in Sterminister. The grant arms, instance, and an population also writtle number clinus to more even intervention or events welding in the community. Any project or purgram hunded with these following and are event to add by public set by EUD, address a community meet work ment strational adjustion of the program. If you are interested in new why email uppases on Westminster's Commu The Community Destactment Back Gam (2000) and the UOAP base ment Pathweichas (EOAP) great we programs with blowed through the US Department of Louising and Union Development. (UDI) The programs provide funding in export of lock and introde the numbe persons and Partnerships Grant **Community Development Block Grant and HOME Investment** Directional (2006) program ,0 x ΰ WESTMINSTER [+ 0 20 | Di Alfacterarte Retainch to update

and they will ade your name to the list.

NAC AL

F

CAPER

Current CDBG Program Notifications The City of Weatminster's diart Consolicators annual Performance and Evaluation Report (CAPER) is available below for review and comment from Locamban 4 Ilmough Locamban (9⁴). Westminster's 2022 CAPER Open for Review and Comment action Plan and long-term goals described in the Consolidated Plan. The City we can se questions and comments the U.S. Department of Housing and Urban Development (HUD) to evaluate the City's progress in meeting one year goals described in the Annual The CAPER Ison who as Community Severapment Risck Court (CDRC) filling risks 2032 Draft CAPES residents about the NTLUE W parlon: understation of the burgers of record by which is symmetrization of internet states and by

Screenshot of public posting of draft CAPER on City's website

2022 CAPER IDIS Reports (PR03, PR23, PR26)

City of Westminster 2022 CAPER IDIS REPORTS



CDBG Activity Summary Report (GPR) for Program Year 2022 WESTMINSTER

Date: 19-Dec-2023 Time: 16:50 Page: 1

PGM	Year:	2019					
Proje	ct:	0003 - Emergency and Essential Home Repair					
IDIS A	Activity:	1251 - Emergency and Essential Home Repair	- Brothers Redevelopment Inc.				
Status		Completed 2/28/2023 12:00:00 AM	Objective:	Create suitable living environments			
Locati	ion:	Address Suppressed	Outcome: Matrix Code:	Sustainability Rehab: Single-Unit Residential (14A)	National Objective:	LMH	
				transition and a subscreen family			

Activity to prevent, prepare for, and respond to Coronavirus: No

Initial Funding Date: 12/11/2019

Description:

The Emergency and Essential Home Repair Program will assist income qualified low-income owner occupied households help make needed repairs to their homes that will improve their in-home safety and mobility. Financing

	Fund Type	Grant Year	Grant		Funded Ar	mount	Drawn I	n Program Ye	ear D	Drawn Thru P	rogram Year
CDBG	EN	2019	B19MC080010			\$90,000.00		\$15,1	36.62		\$90,000.00
Total	Total					\$90,000.00		\$15,1	36.62		\$90,000.00
Proposed Acco	mplishments										
Housing Un	its: 18										
Actual Accomp	lishments										
Number assisted			0	wner	Rent	ter		Total	P	erson	
vumber assisted	1.		Total	Hispanic	Total	Hispanic	Total	Hispanic	Total	Hispanic	
White:			12	5	0	0	12	5	0	0	
Black/African	American:		0	0	0	0	0	0	0	0	
Asian:			0	0	0	0	0	0	0	0	
American Indi	an/Alaskan Native:		1	0	0	0	1	0	0	0	
Native Hawaii	an/Other Pacific Isla	nder:	0	0	0	0	0	0	0	0	
American Indi	an/Alaskan Native &	White:	0	0	0	0	0	0	0	0	
Asian White:			1	0	0	0	1	0	0	0	
Black/African	American & White:		0	0	0	0	0	0	0	0	
American Indi	an/Alaskan Native &	Black/African Ameri	can: 0	0	0	0	0	0	0	0	
Other multi-ra	cial:		0	0	0	0	0	0	0	0	
Asian/Pacific I	Islander:		0	0	0	0	0	0	0	0	
Hispanic:			0	0	0	0	0	0	0	0	

PR03 - WESTMINSTER

Page: 1 of 23



2019

AN CROCEDURE	U.S. Departu Office of Integrated CDBG Activity St					nent of Housing and Urban Development Community Planning and Development Disbursement and Information System mmary Report (GPR) for Program Year 2022 WESTMINSTER						19-Dec-2023 16:50 2
Total:				14	5	0	0	14	5	0	0	
Female-headed Housel	holds:			8		0		8				
Income Category:	Owner	Renter	Total	Person								
Extremely Low	3	0	3	0								
Low Mod	6	0	6	0								
Moderate	5	0	5	0								
Non Low Moderate	0	0	0	0								
Total	14	0	14	0								
Percent Low/Mod	100.0%		100.0%									
Annual Accomplishmen	ts											

Annua Years Accomplishment Narrative

6/24/20 - 7880 Raleigh Place - Fabricate and install a 5x5' platform with 3 steps at front entry to the home set level with the front door threshold. Platform will be framed and decked after railings and posts are added to the sides. Fabricate and install steel safety rail at the back porch entry also adding a step that will be decked and attached to existing porch after lifting the porch deck to the level of the porch to prevent trip and fall

also adding a step that will be decked and attached to existing porch atter lifting the porch deck to the revel or the porch to prevent usp and near risk. Replace two decking boards. 3/23/21 - DRAW 7420 Wolff Street - remove existing dead and dying deciduous tree. 6/30/21 DRAW - 2603 W.74th Ave - repair, replace receptacles add night light, switch dimmer for night light, remove and replace leaking kitchen faucet install new supply lines and valves, remove and replace kitchen garbage disposal and electrical supply line, install new handheld shower in hallway bathroom shower surround and install additional wall mount bracket, fabricate and install an additional stati rail extending from the main floor to basement level for added stability, remove and replace damaged laundry sink faucet and center dual supply faucet, install transition sitip at basement level for added stability, remove and replace damaged laundry sink faucet and center dual supply faucet, install transition sitip at basement living room to bedroom to reduce trip and fall hazard, repair existing front storm/security door to enable appropriate open and locking function, fabricate and install two safety rails at garage and kitchen entry step and doorway, 7231 Winona Court - clean out clogged sever line, 3410 W. 106th Place - repair damaged section of ceiling in the upstatis bedroom, remove and replace damaged launinate wood flooring.

cooged sewer line. 3410 W. 106in Place - repair damaged section of ceilling in the upstairs bedroom, remove and replace damage laminate wood flooring. 8/23/21 DRAW - 2987 W. 81st Ave., Unit B - Replace Faulty flooring on main floor/stair landing, replace trim, replace existing stairwell handrail and install 2 additional handrail brackets for added stability. 7509 Julian - replace leaking kitchen faucet, apply silicone to front door hinge, re-attach and cauk loose baseboard, and replace defective two-way electrical switch and trim plate. 9/23/21- DRAW - 10710 Eliot Circle - Replace rotten door frame sections, replace 8° of door frame with new plywood, Bondo, Sealant, and paint. Replace both exterior door bottoms with new vinyl fins.

PR03 - WESTMINSTER

Page: 2 of 23

Benefitting



Years

2020

U.S. Department of Housing and Urban Development Office of Community Planning and Development Integrated Disbursement and Information System CDBG Activity Summary Report (GPR) for Program Year 2022 WESTMINSTER

Date: 19-Dec-2023 Time: 16:50 Page: 3

Accomplishment Narrative

Benefitting

Accomplishment Narrative
12/15/Zenobia Loop - replace faulty wheelchair ramp in garage, install 4 x 4 landing platform, extend landing platform to land flat on the garage
floor, install steel transition plate at bottom of ramp. Widen the entry door between the laundry room and kitchen. Remove the existing wooden
transition plate between hallway and bathroom and replace with low-profile metal transition plate, fabricate and install custom steel transition
plate to be installed flush front door threshold. 3401 W. 111th Loop, Unit C - replace existing garage entry steps with new platform steps,
handrails, and flush entry to the home, install 3 18° grab bars, replace the out of date smoke alarms, replace/edd drywall seam in kitchen.
3/14/22 - DRAW 7015 Vrain - Remove and replace kitchen/bathroom drain stack and connecting lines to kitchen sink, bathroom sink, toilet and
tub, provide clean out service mail sever line from home to city main, replace shut-off valves, intel kitchen and bathroom, install new garbage
disposal and electrical supply lines, remove and install new subfloor, install new underfayment and plank flooring over bedroom floor, covering
up bare plywrood with raised nails presenting a trip and fall hazard (15×15)⁻. 7080 Clay Street - Replace leaking water heater, add shut off valve,
replace black iron pipe outlet with code compliant material. 9235 Ulica St. - Remove dead tree and debris, tim and remove dead branches in
tree in the side yard, eliminate the evergrowth above the home. 2599 Skyline Drive - replace leaking water heater, install two grab bars, install additional statir all from main floor to basement.
5/4/22 DRAW - Replace leaking water heater bath and downstairs toilet, replace defective garage entry steps, install handrail in garage next to
platform steps, replace toilets master bath and downstairs bath with ADA height toilet, install handrail at back palio entry, adjust shower door
rollers, and re-seal broken gutter theater should value, wo kitchen supply valves, and two defective bae

2021 2022

12/14/22 - DRAW 2151 W. 131st Way - replace 4 broken interion lock sets, eliminate tripping hazard in front walkway by grinding down 2x3 section of raise concrete. Exposed subfloor and uneven, remove carpet in basement and replace underlayment, vinyl plank flooring. Multiple tripping hazards on deck, resecure and reinforce blocking, refasten loose deck boards and refastening loose handrails, correct hot water

expansion tank that was incorrectly installed. 2/28/23 - DRAW 7811 McCella Ct. bathtub to shower conversion, install new single-handled scald free shower valve, new step in shower pan, backer board, new tile, grout, caulting, sealing all work, and new grab bars. 7951 Stuart Place, repairs to existing boiler, install dryer vent to the outside of the house, replace defective wheelchair ramp at the front entrance to the home.

PR03 - WESTMINSTER

Page: 3 of 23



CDBG Activity Summary Report (GPR) for Program Year 2022 WESTMINSTER Date: 19-Dec-2023 Time: 16:50 Page: 4

PGM Year:	2019				
Project:	0003 - Emergency and Essential Home Repair				
IDIS Activity:	1252 - Emergency and Essential Home Repair Program - Jeffer	son County Hou	using Authority		
Status: Location:	Open Address Suppressed	Objective: Outcome:	Create suitable living environments Sustainability		
Coolison.	Hadreds dapprosed	Matrix Code:	Rehab; Single-Unit Residential (14A)	National Objective:	LMH

Activity to prevent, prepare for, and respond to Coronavirus: No

Initial Funding Date: 06/02/2020

Description:

The Emergency and Essential Home Repair Program will assist income qualified low-income owner occupied households help make needed repairs to their homes that will improve their in-home safety and mobility. Financing

	Fund Type	Grant Year	Grant			Funded An	nount	Drawn I	n Program Ye	ear D	Drawn Thru P	rogram Year
CDBG	EN	2019	B19MC080010				\$90,000.00		\$29,7	87.60		\$79,221.6
Total	Total						\$90,000.00		\$29,7	87.60		\$79,221.6
Proposed Acc	omplishments											
Housing U	nits : 18											
Actual Accom	plishments											
Number assiste	ad:			Own	er	Rent	er		Total	P	erson	
vumber assiste	<i></i>		Tota	al H	ispanic	Total	Hispanic	Total	Hispanic	Total	Hispanic	
White:				9	1	0	0	9	1	0	0	
Black/African	American:			0	0	0	0	0	0	0	0	
Asian:				1	0	0	0	1	0	0	0	
American Ind	fian/Alaskan Native:			0	0	0	0	0	0	0	0	
Native Hawai	iian/Other Pacific Isla	nder:		0	0	0	0	0	0	0	0	
American Ind	lian/Alaskan Native &	White:		0	0	0	0	0	0	0	0	
Asian White:				0	0	0	0	0	0	0	0	
Black/African	American & White:			0	0	0	0	0	0	0	0	
American Ind	fian/Alaskan Native &	Black/African Ame	rican:	0	0	0	0	0	0	0	0	
Other multi-ra	acial:			0	0	0	0	0	0	0	0	
Asian/Pacific	Islander:			0	0	0	0	0	0	0	0	
Hispanic:				0	0	0	0	0	0	0	0	

PR03 - WESTMINSTER

Page: 4 of 23

CAPER

SALANT OF THE REAL	2		c	Office of Integrate	tment of Housir f Community Pla d Disbursement Gummary Report WESTM	anning and t and Info	d Developme rmation Syste	nt em					19-Dec-2023 16:50 5
Total:					10	1	0	0	10	1	0	0	
Female-hea	ded Househo	olds:			4		0		4				
Income Cate	egory:	Owner	Renter	Total	Person								
Extremely Le	ow	6	0	6	0								
Low Mod		4	0	4	0								
Moderate		5	0	5	0								
Non Low Mo	oderate	0	0	0	0								
Total		15	0	15	0								
Percent Low	/Mod	100.0%		100.0%									
Annual Accor													
Years		lishment Na											Benefitting
2019	replace p	oatio door rep	air outlet,	ceiling lights for	iter. 9309 Garriso improved lighting pair ceiling damag	10129 Oa	k Street - furn	ace replacer	ment, install t				
2021	#104, - D ceiling lig 9/22/22 I St Furr	boor and Elec ohts and lowe DRAW - 1075 hace, 9244 W	trical repair r recessed 0 W. 107th 7. 100th Circ	r, 10129 Oak Str area for current Circle - 5 Wind cle - replaced 6	r heater, 9309 Ga reet - replace furn lighting, 9322 Ga ow replacements, windows, and pat replacement and	ace. 9247 1 rrison Stre 9309 Garr io door.	W. 100th Circl et ADA walk-ir ison Drive 930	e - Replace h tub and ce	furnace, 969 iling repair.	0 Brentwood	Way, #104,		
2022	2/28/23 [pan, 1/2"	DRAW - 6575 gas flex and	W. 114th connect, n	Ave Tripping H ew flex water lin	ion of 6 Window r lazard, Deck egre es, install fittings and basement w	ess repair d for furnace	leck and stairs	, 9036 Cody				'n	

lines and fittings, 9813 Carr Circle install funace and basement window. 6/27/23 DRAW - 9036 Cody Circle - Remove concrete and replace 2"Drain Line with A.B.S. Concrete, repour concrete, haul away debris. 5309 W. 110 Ct. - furnace replacement.

PR03 - WESTMINSTER

Page: 5 of 23



U.S. Department of Housing and Urban Development	
Office of Community Planning and Development	
Integrated Disbursement and Information System	
CDBG Activity Summary Report (GPR) for Program Year 2022	

WESTMINSTER

Date: 19-Dec-2023 Time: 16:50 Page: 6

PGM Year:	2020				
Project:	0006 - Infrastructure and Streetscape Improvements				
IDIS Activity:	1257 - Hooker Street - TOD Neighborhood-Pedestrian Improver	ments			
Status: Location:	Completed 2/28/2023 12:00:00 AM 7100 Hooker St Westminster, CO 80030-5461	Objective: Outcome: Matrix Code:	Create suitable living environments Availability/accessibility Sidewalks (03L)	National Objective:	LMA

Activity to prevent, prepare for, and respond to Coronavirus: No

Initial Funding Date: 07/19/2021

Description:

Install pedestrian upgrades including sidewalks and lighting improvements providing access to transit within a qualified low-moderate income census tract. The project is intended to improve safety, mobility, and comfort of area residents.

Financing

	Fund Type	Grant Year	Grant	Funded Amount	Drawn In Program Year	Drawn Thru Program Year
		Pre-2015		\$127,807.82	\$0.00	\$0.00
		2014	B14MC080010		\$0.00	\$127,807.82
CDBG	EN	2015	B15MC080010	\$24,435.04	\$0.00	\$24,435.04
		2016	B16MC080010	\$19,473.62	\$0.00	\$19,473.62
		2017	B17MC080010	\$115,497.63	\$14,119.26	\$115,497.63
Total	Total			\$287,214.11	\$14,119.26	\$287,214.11

Proposed Accomplishments

Public Facilities : 400 Total Population in Service Area: 1,580

Census Tract Percent Low / Mod: 64.56

Annual Accomplishments

 Years
 Accomplishment Narrative
 # Benefitting

 2020
 8-30-21 - DRAW - Concrete Test Material and Special Inspection Services 5/9 - 6/5/21, and 6/6 - 7/3/21 - Soil,and Concrete Testing, Reinforcing Steel, Management/Meeting/Review. Hooker Street Construction 5/2-5/3/1/21, and 6/1/-6/3/1/21. 12/15/21 - DRAW - Material Testing and Special Services 7/4-8/7/21 - Concrete Management/Meetings/Review. Application number three Goodland Construction. 9/22/22 - Draw - Application # 4 8/1 - 5/2/22.

 2020
 2/28/23 - Retainage Released

PR03 - WESTMINSTER

Page: 6 of 23

CAPER



U.S. Department of Housing and Urban Development Office of Community Planning and Development Integrated Disbursement and Information System CDBG Activity Summary Report (GPR) for Program Year 2022 WESTMINSTER Date: 19-Dec-2023 Time: 16:50 Page: 7

PGM Year:	2022				
Project:	0007 - LMA Community Market & Event Space				
IDIS Activity:	1258 - 73rd and Lowell Community Event Space				
Status:	Open	Objective:	Create suitable living environments		
Location:	7287 Lowell Blvd Westminster, CO 80030-5301	Outcome:	Availability/accessibility		
		Matrix Code:	Neighborhood Facilities (03E)	National Objective:	LMA

Activity to prevent, prepare for, and respond to Coronavirus: No

Initial Funding Date: 07/22/2021

Description:

Asbestos Abatement and demolition of buildings at 7287 Lowell Boulevard and 3630 W. 73rd Avenue

Financing

	Fund Type	Grant Year	Grant	Funded Amount	Drawn In Program Year	Drawn Thru Program Year
CDBG EN		2017	B17MC080010	\$3,962.38	\$3,962.38	\$3,962.38
		2020	B20MC080010	\$197,000.00	\$1,858.77	\$197,000.00
Total	Total			\$200,962.38	\$5,821.15	\$200,962.38
Proposed Accor	nplishments					

Public Facilities : 1

Total Population in Service Area: 7,625

Census Tract Percent Low / Mod: 62.82

Annual Accomplishments

Years	Accomplishment Narrative
2020	12/15/20 DRAW - Demo and Abatement services rendered 8/25-9/24/21, and 9/25-10/24/21. 3/14/22 DRAW - Demo and Abatement services 10/24-11/24/21 and 11/25 - 12/31/21. 5/4/22 DRAW - Demo and Abatement services 1/1 - 3/23/22. 9/22/22 DRAW - Final project payment - Certified Payroll Corrections completed.
2021	12/15/20 DRAW - Demo and Abatement services rendered 8/25-9/24/21,and 9/25-10/24/21. 3/14/22 DRAW - Demo and Abatement services 10/24-11/24/21 and 11/25 - 12/31/21. 5/4/22 DRAW - Demo and Abatement services 1/1 - 3/23/22. 9/22/22 DRAW - Final project payment - Certified Payroll Corrections completed.
2022	12/14/22 - Draw Final Project Payment Certified Payroll Corrections have been corrected.

PR03 - WESTMINSTER

Page: 7 of 23

Benefitting



_

U.S. Department of Housing and Urban Development Office of Community Planning and Development Integrated Disbursement and Information System CDBG Activity Summary Report (GPR) for Program Year 2022 Date: 19-Dec-2023 Time: 16:50 Page: 8

CODO Activity Summ	WESTMINSTER	in rogram rear z	.022	

PGM Year:	2019				
Project:	0008 - CV-Homeless Assistance				
IDIS Activity:	1259 - Almost Home - Homeless Prevention				
Status: Location:	Completed 8/30/2023 12:00:00 AM Address Suppressed	Objective: Outcome:	Provide decent affordable housing Sustainability		
Loodoon.	Hudress Suppressed	Matrix Code:	Other Public Services Not Listed in 05A-05Y, 03T (05Z)	National Objective:	LMC

Activity to prevent, prepare for, and respond to Coronavirus: Yes

Initial Funding Date:	09/28/2021

Description:

Homeless Prevention Services - Almost Home will provide counseling and establish a stabilization plan for Westminster residents. A 3-month counseling process could involve job search, income replacement and budget stabilization planning. Financing

	Fund Type	Grant Year	Grant		Funded Ar	nount	Drawn I	n Program Y	ear D	rawn Thru P	rogram Year
CDBG	EN	2020	B20MW080010			\$94,702.83		\$45,0	92.62		\$94,702.83
Total	Total					\$94,702.83		\$45,0	92.62		\$94,702.83
Proposed Acco	omplishments										
People (Ge	neral): 8										
Actual Accomp	olishments										
Number assiste	đ		(Owner	Rent	er		Total	P	erson	
turnoer assiste	u.		Total	Hispanic	Total	Hispanic	Total	Hispanic	Total	Hispanic	
White:			0	0	0	0	0	0	38	21	
Black/African	American:		0	0	0	0	0	0	9	0	
Asian:			0	0	0	0	0	0	5	0	
American Indi	ian/Alaskan Native:		0	0	0	0	0	0	0	0	
Native Hawaii	ian/Other Pacific Isla	nder:	0	0	0	0	0	0	12	0	
American Indi	ian/Alaskan Native &	White:	0	0	0	0	0	0	0	0	
Asian White:			0	0	0	0	0	0	0	0	
Black/African	American & White:		0	0	0	0	0	0	0	0	
American Indi	ian/Alaskan Native &	Black/African Amer	ican: 0	0	0	0	0	0	0	0	
Other multi-ra	icial:		0	0	0	0	0	0	0	0	
Asian/Pacific	Islander:		0	0	0	0	0	0	0	0	
Hispanic:			0	0	0	0	0	0	0	0	

PR03 - WESTMINSTER

Page: 8 of 23

S.		С	Office of Integrat	of Community Pla ed Disbursement Summary Report	nning and and Infor (GPR) for	Developmen mation Syste	nt m				-	19-Dec-2023 16:50 9
				0	0	0	0	0	0	64	21	
ded Househo	lds:			0		0		0				
	Owner	Renter	Total	Person								
.ow		-	-									
		-	-									
orierate	-	-	-									
ouerate	-	-	-									
WMod	~	~	~									
				100.070								
									10 5			Benefitting
in the for short-tern 3/14/22 D 5/3/22 DF 9/20/22 D	m of rental a n case mana RAW - Provi RAW - Provid RAW - Provid	nd mortgage gement to a ided rental a led emerger ided rental a	support to sta ddress ongoin irrears for 1 H icy assistance irrears for 3 ho	abilize the househo ng barriers to housi ousehold, 1 person for rental and mor ouseholds for a tota	Id in their c ng stability. 1. tgage assis al of 6 indivi	urrent housing stance support iduals.	. Each hous	sehold served	d engages ir	ncy Assistar 1 three mont	ice hs	
	m of rental a	nd mortgage	support to sta		ld in their c	urrent housing						
	tegory: .ow ioderate mplishments Accompl 12/14/21 in the form 3/14/22 D 5/3/22 DF 9/20/22 D 12/14/21	aded Households: tegory: .ow 0 oderate 0 ow/Mod mplishments Accomplishment Na 12/14/21 DRAW - Ser in the form of rental ar short-term case mana 3/14/22 DRAW - Prov 5/3/22 DRAW - Prov 5/3/22 DRAW - Prov 12/14/21 DRAW - Prov 12/14/21 DRAW - Prov 12/14/21 DRAW - Prov	aded Households: tegory: .ow 0 0 0 0 0 oderate 0 0 w/Mod mplishments Accomplishment Narrative 12/14/21 DRAW - served 9 house in the form of rental and mortgage short-term case management to a 3/14/22 DRAW - Provided emerger 9/20/22 DRAW - Provided rental a 12/12-22 DRAW - Provided rental a 12/14/21 DRAW - Provide rental a 12/14/21 DRAW - Provider rental a 12/14/21 DRAW - Served 9 house	CDBG Activity aded Households: tegory: Owner Renter Total .ow 0 0 0 .oderate 0 0 0 .ow 0 0 0 .oderate 0 0 0 .ow 0 0<	CDBG Activity Summary Report WESTM aded Households: 0 tegory: 0 .ow 0 0 <tr <="" td=""><td>CDBG Activity Summary Report (GPR) for WESTMINSTER aded Households: tegory: .ow 0 0 0 0 46 0 0 0 46 0 0 0 12 0 0 0 12 0 0 0 0 12 0 0 0 5 wMod 5 mplishments Accomplishment Narrative 12/14/21 DRAW - served 9 households, 38 people, that were on the verge of in the form of rental and mortgage support to stabilize the household in their or short-term case management to address ongoing barriers to housing stability. 3/14/22 DRAW - Provided emergency assistance for rental and mortgage assis 9/20/22 DRAW - Provided mergency assistance for rental and mortgage assis 9/20/22 DRAW - Provided mergency assistance for rental and mortgage assis 9/20/22 DRAW - Provided meretal arrears for 3 households for a total of 6 indiv 12/14/21 DRAW - Provider nental arrears for 5 households for a total of 10 indiv 12/14/21 DRAW - Provide rental arrears for 5 households for a total of 10 indiv 12/14/21 DRAW - Provide rental arrears for 5 households for a total of 10 indiv 12/14/21 DRAW - Provide rental arrears for 5 households for a total of 10 indiv 12/14/21 DRAW - Provide rental arrears for 5 households for a total of 10 indiv 12/14/21 DRAW - Provide rental arrears for 5 households for a total of 10 indiv 12/14/21 DRAW - Served 9 households, 38 people, that were on the verge of</td><td>CDBG Activity Summary Report (GPR) for Program Yes 0 0 0 aded Households: 0 0 regory: 0 0 0 ow 0 0 0 oor 0 0 0 ow 0 0 0 0 ow 0 0 0 46 0 0 0 12 oderate 0 0 0 65 wMod 100.0% mplishments 22/14/21 DRAW - served 9 households, 38 people, that were on the verge of homelessness in the form of rental and mortgage support to stabilize the household in their current housing stability. 3/14/22 DRAW - Provided meregrey assistance for rental and mortgage assistance support 9/20/22 DRAW - Provided rental arrears for 3 households for a total of 6 individuals. 12/14/21 DRAW - Provided rental arrears for 3 households for a total of 6 individuals. 12/12-22 DRAW - Provided rental arrears for 3 households for a total of 6 individuals. 12/24/21 DRAW - Provided rental arrears for 5 households for a total of 10 individuals. 12/14/21 DRAW - Provided rental arrears for 5 households for a total of 10 individuals. 12/24/21 DRAW - Provided rental arrears for 5 households for a total of 10 individuals.</td><td>CDBG Activity Summary Report (GPR) for Program Year 2022 WESTMINSTER</td><td>CDBG Activity Summary Report (GPR) for Program Year 2022 WESTMINSTER 0 0 0 0 aded Households: 0 0 0 0 regory: .ow 0 0 0 0 0 0 ow 0 0 0 46 0 0 0 0 ow 0 0 0 46 </td><td>CDBG Activity Summary Report (GPR) for Program Year 2022 WESTMINSTER 0 <th< td=""><td>CDBG Activity Summary Report (GPR) for Program Year 2022 WESTMINSTER 0 0 0 0 0 64 aded Households: 0 0 0 0 64 aded Households: 0 0 0 0 64 regory: .ow 0 0 0 46 0 0 12 0 0 0 12 0 0 65 0 0 65 wMod Logold Activity Summary Report to stabilize the household in their current housing. Each household served engages in three mont short-term case management to address ongoing barriers to housing stability. 3/14/22 DRAW - Provided emergeney assistance for rental and mortgage assistance support for 6 families, 18 individuals. 9/20/22 DRAW - Provided emergeney corrent and mortgage assistance support for 6 families, 18 individuals. 9/20/22 DRAW - Provided rental arrears for 3 households for a total of 6 individuals. 12/14/21 DRAW - Provided rental arrears for 3 households for a total of 6 individuals. 12/14/21 DRAW - Provided rental arrears for 3 households for a total of 6 individuals. 12/14/21 DRAW - Provided rental arrears for 3 households for a total of 6 individuals. 12/14/21 DRAW - Provided rental arrears for 5 households for a total of 6 individuals. 12/14/21 DRAW - Provided rental arrears for 5 households for a total of 10 individuals. 12/14/21 DRAW - Provided rental arrears for 5 households for a total of 10 individuals. 12/14/21 DRAW - Provided rental arears for 5 households for a total of 1</td><td>CDBG Activity Summary Report (GPR) for Program Year 2022 WESTMINSTER 0 0 0 0 64 21 aded Households: 0 0 0 64 21 aded Households: 0 0 0 64 21 regory: .ow 0 0 0 46 100 10 10 100</td></th<></td></tr>	CDBG Activity Summary Report (GPR) for WESTMINSTER aded Households: tegory: .ow 0 0 0 0 46 0 0 0 46 0 0 0 12 0 0 0 12 0 0 0 0 12 0 0 0 5 wMod 5 mplishments Accomplishment Narrative 12/14/21 DRAW - served 9 households, 38 people, that were on the verge of in the form of rental and mortgage support to stabilize the household in their or short-term case management to address ongoing barriers to housing stability. 3/14/22 DRAW - Provided emergency assistance for rental and mortgage assis 9/20/22 DRAW - Provided mergency assistance for rental and mortgage assis 9/20/22 DRAW - Provided mergency assistance for rental and mortgage assis 9/20/22 DRAW - Provided meretal arrears for 3 households for a total of 6 indiv 12/14/21 DRAW - Provider nental arrears for 5 households for a total of 10 indiv 12/14/21 DRAW - Provide rental arrears for 5 households for a total of 10 indiv 12/14/21 DRAW - Provide rental arrears for 5 households for a total of 10 indiv 12/14/21 DRAW - Provide rental arrears for 5 households for a total of 10 indiv 12/14/21 DRAW - Provide rental arrears for 5 households for a total of 10 indiv 12/14/21 DRAW - Provide rental arrears for 5 households for a total of 10 indiv 12/14/21 DRAW - Served 9 households, 38 people, that were on the verge of	CDBG Activity Summary Report (GPR) for Program Yes 0 0 0 aded Households: 0 0 regory: 0 0 0 ow 0 0 0 oor 0 0 0 ow 0 0 0 0 ow 0 0 0 46 0 0 0 12 oderate 0 0 0 65 wMod 100.0% mplishments 22/14/21 DRAW - served 9 households, 38 people, that were on the verge of homelessness in the form of rental and mortgage support to stabilize the household in their current housing stability. 3/14/22 DRAW - Provided meregrey assistance for rental and mortgage assistance support 9/20/22 DRAW - Provided rental arrears for 3 households for a total of 6 individuals. 12/14/21 DRAW - Provided rental arrears for 3 households for a total of 6 individuals. 12/12-22 DRAW - Provided rental arrears for 3 households for a total of 6 individuals. 12/24/21 DRAW - Provided rental arrears for 5 households for a total of 10 individuals. 12/14/21 DRAW - Provided rental arrears for 5 households for a total of 10 individuals. 12/24/21 DRAW - Provided rental arrears for 5 households for a total of 10 individuals.	CDBG Activity Summary Report (GPR) for Program Year 2022 WESTMINSTER	CDBG Activity Summary Report (GPR) for Program Year 2022 WESTMINSTER 0 0 0 0 aded Households: 0 0 0 0 regory: .ow 0 0 0 0 0 0 ow 0 0 0 46 0 0 0 0 ow 0 0 0 46	CDBG Activity Summary Report (GPR) for Program Year 2022 WESTMINSTER 0 <th< td=""><td>CDBG Activity Summary Report (GPR) for Program Year 2022 WESTMINSTER 0 0 0 0 0 64 aded Households: 0 0 0 0 64 aded Households: 0 0 0 0 64 regory: .ow 0 0 0 46 0 0 12 0 0 0 12 0 0 65 0 0 65 wMod Logold Activity Summary Report to stabilize the household in their current housing. Each household served engages in three mont short-term case management to address ongoing barriers to housing stability. 3/14/22 DRAW - Provided emergeney assistance for rental and mortgage assistance support for 6 families, 18 individuals. 9/20/22 DRAW - Provided emergeney corrent and mortgage assistance support for 6 families, 18 individuals. 9/20/22 DRAW - Provided rental arrears for 3 households for a total of 6 individuals. 12/14/21 DRAW - Provided rental arrears for 3 households for a total of 6 individuals. 12/14/21 DRAW - Provided rental arrears for 3 households for a total of 6 individuals. 12/14/21 DRAW - Provided rental arrears for 3 households for a total of 6 individuals. 12/14/21 DRAW - Provided rental arrears for 5 households for a total of 6 individuals. 12/14/21 DRAW - Provided rental arrears for 5 households for a total of 10 individuals. 12/14/21 DRAW - Provided rental arrears for 5 households for a total of 10 individuals. 12/14/21 DRAW - Provided rental arears for 5 households for a total of 1</td><td>CDBG Activity Summary Report (GPR) for Program Year 2022 WESTMINSTER 0 0 0 0 64 21 aded Households: 0 0 0 64 21 aded Households: 0 0 0 64 21 regory: .ow 0 0 0 46 100 10 10 100</td></th<>	CDBG Activity Summary Report (GPR) for Program Year 2022 WESTMINSTER 0 0 0 0 0 64 aded Households: 0 0 0 0 64 aded Households: 0 0 0 0 64 regory: .ow 0 0 0 46 0 0 12 0 0 0 12 0 0 65 0 0 65 wMod Logold Activity Summary Report to stabilize the household in their current housing. Each household served engages in three mont short-term case management to address ongoing barriers to housing stability. 3/14/22 DRAW - Provided emergeney assistance for rental and mortgage assistance support for 6 families, 18 individuals. 9/20/22 DRAW - Provided emergeney corrent and mortgage assistance support for 6 families, 18 individuals. 9/20/22 DRAW - Provided rental arrears for 3 households for a total of 6 individuals. 12/14/21 DRAW - Provided rental arrears for 3 households for a total of 6 individuals. 12/14/21 DRAW - Provided rental arrears for 3 households for a total of 6 individuals. 12/14/21 DRAW - Provided rental arrears for 3 households for a total of 6 individuals. 12/14/21 DRAW - Provided rental arrears for 5 households for a total of 6 individuals. 12/14/21 DRAW - Provided rental arrears for 5 households for a total of 10 individuals. 12/14/21 DRAW - Provided rental arrears for 5 households for a total of 10 individuals. 12/14/21 DRAW - Provided rental arears for 5 households for a total of 1	CDBG Activity Summary Report (GPR) for Program Year 2022 WESTMINSTER 0 0 0 0 64 21 aded Households: 0 0 0 64 21 aded Households: 0 0 0 64 21 regory: .ow 0 0 0 46 100 10 10 100
CDBG Activity Summary Report (GPR) for WESTMINSTER aded Households: tegory: .ow 0 0 0 0 46 0 0 0 46 0 0 0 12 0 0 0 12 0 0 0 0 12 0 0 0 5 wMod 5 mplishments Accomplishment Narrative 12/14/21 DRAW - served 9 households, 38 people, that were on the verge of in the form of rental and mortgage support to stabilize the household in their or short-term case management to address ongoing barriers to housing stability. 3/14/22 DRAW - Provided emergency assistance for rental and mortgage assis 9/20/22 DRAW - Provided mergency assistance for rental and mortgage assis 9/20/22 DRAW - Provided mergency assistance for rental and mortgage assis 9/20/22 DRAW - Provided meretal arrears for 3 households for a total of 6 indiv 12/14/21 DRAW - Provider nental arrears for 5 households for a total of 10 indiv 12/14/21 DRAW - Provide rental arrears for 5 households for a total of 10 indiv 12/14/21 DRAW - Provide rental arrears for 5 households for a total of 10 indiv 12/14/21 DRAW - Provide rental arrears for 5 households for a total of 10 indiv 12/14/21 DRAW - Provide rental arrears for 5 households for a total of 10 indiv 12/14/21 DRAW - Provide rental arrears for 5 households for a total of 10 indiv 12/14/21 DRAW - Served 9 households, 38 people, that were on the verge of	CDBG Activity Summary Report (GPR) for Program Yes 0 0 0 aded Households: 0 0 regory: 0 0 0 ow 0 0 0 oor 0 0 0 ow 0 0 0 0 ow 0 0 0 46 0 0 0 12 oderate 0 0 0 65 wMod 100.0% mplishments 22/14/21 DRAW - served 9 households, 38 people, that were on the verge of homelessness in the form of rental and mortgage support to stabilize the household in their current housing stability. 3/14/22 DRAW - Provided meregrey assistance for rental and mortgage assistance support 9/20/22 DRAW - Provided rental arrears for 3 households for a total of 6 individuals. 12/14/21 DRAW - Provided rental arrears for 3 households for a total of 6 individuals. 12/12-22 DRAW - Provided rental arrears for 3 households for a total of 6 individuals. 12/24/21 DRAW - Provided rental arrears for 5 households for a total of 10 individuals. 12/14/21 DRAW - Provided rental arrears for 5 households for a total of 10 individuals. 12/24/21 DRAW - Provided rental arrears for 5 households for a total of 10 individuals.	CDBG Activity Summary Report (GPR) for Program Year 2022 WESTMINSTER	CDBG Activity Summary Report (GPR) for Program Year 2022 WESTMINSTER 0 0 0 0 aded Households: 0 0 0 0 regory: .ow 0 0 0 0 0 0 ow 0 0 0 46 0 0 0 0 ow 0 0 0 46	CDBG Activity Summary Report (GPR) for Program Year 2022 WESTMINSTER 0 <th< td=""><td>CDBG Activity Summary Report (GPR) for Program Year 2022 WESTMINSTER 0 0 0 0 0 64 aded Households: 0 0 0 0 64 aded Households: 0 0 0 0 64 regory: .ow 0 0 0 46 0 0 12 0 0 0 12 0 0 65 0 0 65 wMod Logold Activity Summary Report to stabilize the household in their current housing. Each household served engages in three mont short-term case management to address ongoing barriers to housing stability. 3/14/22 DRAW - Provided emergeney assistance for rental and mortgage assistance support for 6 families, 18 individuals. 9/20/22 DRAW - Provided emergeney corrent and mortgage assistance support for 6 families, 18 individuals. 9/20/22 DRAW - Provided rental arrears for 3 households for a total of 6 individuals. 12/14/21 DRAW - Provided rental arrears for 3 households for a total of 6 individuals. 12/14/21 DRAW - Provided rental arrears for 3 households for a total of 6 individuals. 12/14/21 DRAW - Provided rental arrears for 3 households for a total of 6 individuals. 12/14/21 DRAW - Provided rental arrears for 5 households for a total of 6 individuals. 12/14/21 DRAW - Provided rental arrears for 5 households for a total of 10 individuals. 12/14/21 DRAW - Provided rental arrears for 5 households for a total of 10 individuals. 12/14/21 DRAW - Provided rental arears for 5 households for a total of 1</td><td>CDBG Activity Summary Report (GPR) for Program Year 2022 WESTMINSTER 0 0 0 0 64 21 aded Households: 0 0 0 64 21 aded Households: 0 0 0 64 21 regory: .ow 0 0 0 46 100 10 10 100</td></th<>	CDBG Activity Summary Report (GPR) for Program Year 2022 WESTMINSTER 0 0 0 0 0 64 aded Households: 0 0 0 0 64 aded Households: 0 0 0 0 64 regory: .ow 0 0 0 46 0 0 12 0 0 0 12 0 0 65 0 0 65 wMod Logold Activity Summary Report to stabilize the household in their current housing. Each household served engages in three mont short-term case management to address ongoing barriers to housing stability. 3/14/22 DRAW - Provided emergeney assistance for rental and mortgage assistance support for 6 families, 18 individuals. 9/20/22 DRAW - Provided emergeney corrent and mortgage assistance support for 6 families, 18 individuals. 9/20/22 DRAW - Provided rental arrears for 3 households for a total of 6 individuals. 12/14/21 DRAW - Provided rental arrears for 3 households for a total of 6 individuals. 12/14/21 DRAW - Provided rental arrears for 3 households for a total of 6 individuals. 12/14/21 DRAW - Provided rental arrears for 3 households for a total of 6 individuals. 12/14/21 DRAW - Provided rental arrears for 5 households for a total of 6 individuals. 12/14/21 DRAW - Provided rental arrears for 5 households for a total of 10 individuals. 12/14/21 DRAW - Provided rental arrears for 5 households for a total of 10 individuals. 12/14/21 DRAW - Provided rental arears for 5 households for a total of 1	CDBG Activity Summary Report (GPR) for Program Year 2022 WESTMINSTER 0 0 0 0 64 21 aded Households: 0 0 0 64 21 aded Households: 0 0 0 64 21 regory: .ow 0 0 0 46 100 10 10 100						

PR03 - WESTMINSTER

Page: 9 of 23



CDBG Activity Summary Report (GPR) for Program Year 2022 WESTMINSTER

Date: 19-Dec-2023 Time: 16:50 Page: 10

PGM Year: 2021 Project: 0001 - Project Administration IDIS Activity: 1261 - 2021 Program Administration Status: Completed 2/28/2023 12:00:00 AM Location: .

Objective: Outcome:

Matrix Code: General Program Administration (21A) National Objective:

Activity to prevent, prepare for, and respond to Coronavirus: No

Initial Funding Date: 12/14/2021

Description:

Program Administration - general management and oversite coordination and 1.0 salary. Financing

	Fund Type	Grant Year	Gran	nt		Funded A	mount	Drawn I	n Program Y	ear	Drawn Thru P	Program Year
CDBG	EN	2021	B21MC080010				\$77,796.68		\$8,2	264.51		\$77,796.68
Total	Total						\$77,796.68		\$8,2	264.51		\$77,796.68
roposed Accom	plishments											
ctual Accomplis	shments											
lumber assisted:					Owner	Ren	ter		Total		Person	
umber assisted.				Total	Hispanic	Total	Hispanic	Total	Hispanic	Total	Hispanic	
White:								0	0			
Black/African An	nerican:							0	0			
Asian:								0	0			
American Indian	/Alaskan Native:							0	0			
Native Hawaiian	/Other Pacific Isla	nder:						0	0			
American Indian	/Alaskan Native &	White:						0	0			
Asian White:								0	0			
Black/African Ar	merican & White:							0	0			
American Indian	/Alaskan Native &	Black/African Ame	erican:					0	0			
Other multi-racia	al:							0	0			
Asian/Pacific Isla	ander:							0	0			
Hispanic:								0	0			
Total:				0	0	0	0	0	0		0 0	
				-	-	-	-	-	-			
Female-headed	Households:							0				
R03 - WESTMIN	NSTER										Page:	10 of 23



U.S. Department of Housing and Urban Development Office of Community Planning and Development Integrated Disbursement and Information System CDBG Activity Summary Report (GPR) for Program Year 2022 WESTMINSTER

Date: 19-Dec-2023 Time: 16:50 Page: 11

Income Category:	Owner	Renter	Total	Person
	Owner	Renter	10100	Person
Extremely Low			0	
Low Mod			0	
Moderate			0	
Non Low Moderate			0	
Total	0	0	0	0
Percent Low/Mod				

Annual Accomplishments

No data returned for this view. This might be because the applied filter excludes all data.

PR03 - WESTMINSTER

Page: 11 of 23



Date: 19-Dec-2023 Time: 16:50 Page: 12

CDBG Activity Summary Report (GPR) for Program Year 2022 WESTMINSTER

PGM Year:	2020				
Project:	0003 - Emergency and Essential Home Repair Program				
IDIS Activity:	1262 - Emergency and Essential Home Repair Program - Broth	ers Redevelopn	nent, Inc		
Status: Location:	Open Address Suppressed	Objective: Outcome: Matrix Code:	Create suitable living environments Availability/accessibility Rehab; Single-Unit Residential (14A)	National Objective:	LMH

Activity to prevent, prepare for, and respond to Coronavirus: No

Initial Funding Date: 09/15/2022

Description:

The Emergency and Essential Home Repair Program will assist income qualified low-income owner occupied households to help make necessary and needed repairs to their homes that will improve in home safety and mobility. Financing

EN Total lishments 11 ments	2020 B2	0MC080010			\$55,000.00 \$55,000.00		\$43,7 \$43,7			\$43,794.09 \$43,794.09
lishments 11					\$55,000.00		\$43,7	94.09		\$43,794.09
11										
ments										
			Owner	Rent	er		Total	P	erson	
te:		Total	Hispanic	Total	Hispanic	Total	Hispanic	Total	Hispanic	
		15	2	0	0	15	2	0	0	
erican:		2	0	0	0	2	0	0	0	
		0	0	0	0	0	0	0	0	
laskan Native:		0	0	0	0	0	0	0	0	
Other Pacific Islar	oder:	0	0	0	0	0	0	0	0	
laskan Native &	White:	0	0	0	0	0	0	0	0	
		0	0	0	0	0	0	0	0	
erican & White:		0	0	0	0	0	0	0	0	
laskan Native &	Black/African America	in: 0	0	0	0	0	0	0	0	
		0	0	0	0	0	0	0	0	
ider:		0	0	0	0	0	0	0	0	
		0	0	0	0	0	0	0	0	
	laskan Native: ther Pacific Islar laskan Native & rican & White: laskan Native &	laskan Native: ther Pacific Islander: laskan Native & White: rican & White: laskan Native & Black/African America der:	laskan Native: 0 ther Pacific Islander: 0 laskan Native & White: 0 rican & White: 0 laskan Native & Black/African American: 0 der: 0 0	Iaskan Native: 0 0 Iaskan Native: 0 0 Iaskan Native & White: 0 0 Iaskan Native & White: 0 0 rican & White: 0 0 Jaskan Native & Black/African American: 0 0 der: 0 0 0 0 0	Iaskan Native: 0 0 0 Iaskan Native: 0 0 0 Iaskan Native & White: 0 0 0 Iaskan Native & White: 0 0 0 rican & White: 0 0 0 Jaskan Native & Black/African American: 0 0 0 der: 0 0 0 0	Iaskan Native: 0 0 0 0 Iaskan Native: 0 0 0 0 Iaskan Native & White: 0 0 0 0 Iaskan Native & White: 0 0 0 0 rican & White: 0 0 0 0 Iaskan Native & Black/African American: 0 0 0 0 Iaskan Native & Black/African American: 0 0 0 0 Iaskan Native & Dlack / African American: 0 0 0 0 Iaskan Native & Dlack / African American: 0 0 0 0 Iaskan Native & Dlack / African American: 0 0 0 0 Iaskan Native & Dlack / African American: 0 0 0 0 Iaskan Native & Dlack / African American: 0 0 0 0 Iaskan Native & Dlack / African American: 0 0 0 0 Iaskan Native & Dlack / African American: 0 0 0 0 Iaskan Native & Dlack / African American: 0 0 0 0 <	Image:	Image:	Image: Control of the second secon	Image: Solution of the second seco

ST AND DENSIT	1. Sec. 1. Sec			Office Integra	artment of Housin of Community Pla ted Disbursement Summary Report WESTM	nning and and Inforr (GPR) for	Development mation System	nt em					19-Dec-2023 16:50 13
Total:					17	2	0	0	17	2	0	0	
Female-head	ed Househ	olds:			6		0		6				
Income Categ	gory:	Owner	Renter	Total	Person								
Extremely Lo	w	9	0	9	0								
Low Mod		0	0	0	0								
Moderate		8	0	8	0								
Non Low Mod	derate	0	0	0	0								
Total		17	0	17	0								
Percent Low/	Mod	100.0%		100.0%									
Annual Accom	plishment	s											
Years	Accomp	lishment Na	rrative									#	Benefitting
2021													
2022	at front e	entrance. 8015	5Lowell Bh	/dLBP testing	sting boiler, install a , replace broken ba	ck door, rep	lace broken l	kitchen wind	low, install ne	w crawl spa	ce cover to	mp	

at front entrance. 8015Lowell Blvd-LBP testing, replace broken back door, replace broken kitchen window, install new crawl space cover to exterior crawlspace entry, repair broken drywall hole in living room. 2479 W.111h Place - replace broken furnace. 800 W. 132nd Ave, #185 - replace defective central air conditioning unit. 2155 Bannock St. 4A - Repair Air conditioner. 3790 W. 77th Ave - estimate and budget work for HVAC Contractor. 7091 Clay Street - LBP testing, install access panel in upstairs bedroom, replace broken furnace. 800 W. 132nd Ave, #185 - isink faucet, repair leaking toilet shu-toff valve, install three grab bars. 7811 Oscola /street - Osite assessment. 7961 Stuart St. - replace broken water heater, smoke alarms installed in all bedrooms, carbon monoxide alarm, replace 6 non-grounded outlets with GFCI outlets, repair 3 outlets, remove and replace failed caulking in bathroom bath surround. 8016 Raleigh Street - Remove dead branches and hazardous limbs on furge locust tree in backyard. 6/27/23 - 3790 W. 77th Ave. replace broken kitchen facet and side sprayer. 7091 Clay Street - lead base paint testing, install spring-loaded access panel, replace two leaking shower valves, replace broken laundry sink faucet, repair leaking toilet shu-toff valve, install three grab bars main floor hallway bathroom. 7961 Stuart St. water heater replacement, new smoke alarms, one carbon monoxide alarm, replace deform one or outlets with GFCI outlets, repair 3 outlets, replace broken faundry sink faucet, repair leaking toilet shu-toff valve, install three grab bars main floor hallway bathroom. 7961 Stuart St. water heater replacement, new smoke alarms, one carbon monoxide alarm, replace defective central air condition unit. 12155 Bannock St. #A - replace existing AC system with like in-kind AC coil and condensing unit.

PR03 - WESTMINSTER

Page: 13 of 23



CDBG Activity Summary Report (GPR) for Program Year 2022 WESTMINSTER

Date: 19-Dec-2023 Time: 16:50 Page: 14

PGM Year:	2020				
Project:	0003 - Emergency and Essential Home Repair Program				
IDIS Activity:	1263 - Emergency and Essential Home Repair Program - Foot	hills Regional Ho	using		
Status: Location:	Open 4800 W 92nd Ave Westminster, CO 80031-6387	Objective: Outcome: Matrix Code:	Provide decent affordable housing Affordability Rehab; Single-Unit Residential (14A)	National Objective:	LMH

Activity to prevent, prepare for, and respond to Coronavirus: No

Initial Funding Date: 01/03/2023

Description:

The Emergency and Essential Home Repair Program assists qualified low-income homeowners make badly repairs to their homes that will improve their in-home safety and mobility. A \$5,000 grant is available for income qualified, owner- occupied Westminster residents for emergency and essential home repairs Financing

	Fund Type	Grant Year	Grant		Funded Ar	nount	Drawn I	n Program Y	ear D	Drawn Thru P	rogram Year
CDBG	EN	2020	320MC080010			\$55,000.00			\$0.00		\$0.00
Total	Total					\$55,000.00			\$0.00		\$0.00
Proposed Accor	nplishments										
Housing Uni	IS: 11										
Actual Accompl	ishments										
Number assisted			(wner	Rent	er		Total	P	erson	
vumber assisted			Total	Hispanic	Total	Hispanic	Total	Hispanic	Total	Hispanic	
White:			0	0	0	0	0	0		0	
Black/African A	merican:		0	0	0	0	0	0	0	0	
Asian:			0	0	0	0	0	0	0	0	
American India	n/Alaskan Native:		0	0	0	0	0	0	0	0	
Native Hawaiia	n/Other Pacific Isla	nder:	0	0	0	0	0	0	0	0	
American India	n/Alaskan Native &	White:	0	0	0	0	0	0	0	0	
Asian White:			0	0	0	0	0	0	0	0	
Black/African A	merican & White:		0	0	0	0	0	0	0	0	
American India	n/Alaskan Native &	Black/African Ameri	can: 0	0	0	0	0	0	0	0	
Other multi-rac	ial:		0	0	0	0	0	0	0	0	
Asian/Pacific Is	lander:		0	0	0	0	0	0	0	0	
Hispanic:			0	0	0	0	0	0	0	0	

PR03 - WESTMINSTER

Page: 14 of 23

CAPER

A A DEVELOPMENT OF MUSIC		Office of Community Planning and Development										19-Dec-2023 16:50 15
Total:				0	0	0	0	0	0	0	0	
Female-headed Househo	olds:			0		0		0				
Income Category:	Owner	Renter	Total	Person								
Extremely Low	0	0	0	0								
Low Mod	0	0	0	0								
Moderate	0	0	0	0								
Non Low Moderate	0	0	0	0								
Total	0	0	0	0								
Percent Low/Mod												

Annual Accomplishments

No data returned for this view. This might be because the applied filter excludes all data.

PR03 - WESTMINSTER

Page: 15 of 23



U.S. Department of Housing and Urban Development Office of Community Planning and Development Integrated Disbursement and Information System CDBG Activity Summary Report (GPR) for Program Year 2022 WESTMINSTER

Date: 19-Dec-2023 Time: 16:50 Page: 16

PGM Year: 2022 Project: 0003 - Program Administration IDIS Activity: 1264 - 2022 Program Administration Status: Open Location:

Objective: Outcome:

National Objective: Matrix Code: General Program Administration (21A)

Activity to prevent, prepare for, and respond to Coronavirus: No

Initial Funding Date: 12/14/2022

Description:

2022 Program Administration will be applied to fund program administration and planning activities. This includes general management, contracted technical advisory support and oversite coordination, Fair Housing activities, monitoring and program activities. Financing

	Fund Type	Grant Year	Gran	nt		Funded Ar	nount	Drawn I	n Program Ye	ar	Drawn Thru P	rogram Year
CDBG	EN	2022	B22MC080010			1	\$117,006.00		\$98,9	60.06		\$98,960.06
Total	Total						\$117,006.00	\$98,960.06			\$98,960.	
roposed Accor	nplishments											
ctual Accompli	shments											
lumber assisted:				Own	er	Rent	er		Total		Person	
iumber assisted.				Total H	ispanic	Total	Hispanic	Total	Hispanic	Total	Hispanic	
White:								0	0			
Black/African A	merican:							0	0			
Asian:								0	0			
American India	n/Alaskan Native:							0	0			
Native Hawaiia	n/Other Pacific Isla	nder:						0	0			
American India	n/Alaskan Native &	White:						0	0			
Asian White:								0	0			
Black/African A	merican & White:							0	0			
American India	n/Alaskan Native &	Black/African Ame	erican:					0	0			
Other multi-raci	al:							0	0			
Asian/Pacific Is	lander:							0	0			
Hispanic:								0	0			
Total:				0	0	0	0	0	0		0 0	

PR03 - WESTMINSTER

Page: 16 of 23



U.S. Department of Housing and Urban Development Office of Community Planning and Development Integrated Disbursement and Information System CDBG Activity Summary Report (GPR) for Program Year 2022 WESTMINSTER

0

Date: 19-Dec-2023 Time: 16:50 Page: 17

Female-headed Households:

Income Category:				
	Owner	Renter	Total	Person
Extremely Low			0	
Low Mod			0	
Moderate			0	
Non Low Moderate			0	
Total	0	0	0	0
Percent Low/Mod				

Annual Accomplishments

No data returned for this view. This might be because the applied filter excludes all data.

PR03 - WESTMINSTER

Page: 17 of 23

State	- A.		U.S. Department of Hor Office of Community Integrated Disbursem G Activity Summary Rep WES	Planning and E ent and Inform		19-Dec-2023 16:50 18						
PGM Year:	2010											
Project:	0006 - 73rd & Low	ell Section 108 Pro	oject									
IDIS Activity:	: 1265 - 73rd & Low	ell Section 108 Loa	an Project									
Status: Location:	4800 W 92nd Ave	Completed 6/8/2023 4:16:22 PM Objective: Create suitable living environments 4800 W 92nd Ave Westminster, CO 80031-6387 Outcome: Availability/accessibility Matrix Code: Neighborhood Facilities (03E) National Objective: LMA										
Activity to pr	revent, prepare for, an	d respond to Cor	onavirus: No									
Initial Fundin Description: 73rd & Lowell	ng Date:	d respond to Cor 06/06/2023	onavirus: No									
Initial Fundin Description: 73rd & Lowell Financing	Project Fund Type		Grant	Fu	nded Amount	Drawn In Program Year	Drawn Thru Pr	ogram Year				
Initial Fundin Description: 73rd & Lowell Financing	Project Fund Type SL	06/06/2023		Fu	\$1,500,000.00	\$0.00	Drawn Thru Pr	\$0.00				
Initial Fundin Description: 73rd & Lowell Financing CDBG Total	ng Date: Project Fund Type SL Total	06/06/2023 Grant Year	Grant	Fu		¥	Drawn Thru Pr	0				
Initial Fundin Description: 73rd & Lowell Financing CDBG Total Proposed Ac Public Fa Total Pop Census T	Project Fund Type SL	06/06/2023 Grant Year 2010	Grant	Fu	\$1,500,000.00	\$0.00	Drawn Thru Pr	\$0.00				
Initial Fundin Description: 73rd & Lowell Financing CDBG Total Proposed Ac Public Fa Total Pop Census T	Project Fund Type SL Total complishments holities : 1 putation in Service Area Fract Percent Low / Mod	06/06/2023 Grant Year 2010 1. 7,625 d: 62.82	Grant	Fu	\$1,500,000.00	\$0.00		\$0.00				

PR03 - WESTMINSTER

Page: 18 of 23



CDBG Activity Summary Report (GPR) for Program Year 2022 WESTMINSTER

Date: 19-Dec-2023 Time: 16:50 Page: 19

PGM Year:	2022				
Project:	0005 - Housing Preservation				
IDIS Activity:	1266 - Housing Lift - East Bay Senior Housing Brothers Redeve	elopment			
Status: Location:	Open 3720 W 68th Ave Westminster, CO 80030-6200	Objective: Outcome: Matrix Code:	Provide decent affordable housing Sustainability Rehab; Multi-Unit Residential (14B)	National Objective:	LMH

Activity to prevent, prepare for, and respond to Coronavirus: No

Initial Funding Date: 07/27/2023

Description:

Housing Lift - East Bay at Hidden Lake Senior Housing - Brothers Redevelopment - 81 units of Affordable housing will replace windows and sliding doors and other essential upgrades identified in a capital needs assessment to ensure the continued availability of current affordable apartments, address health, welfare and safety needs for its residents. Financing

	Fund Type	Grant Year	Grant	Funded Amount	Drawn In Program Year	Drawn Thru Program Year
		2017	B17MC080010	\$11,403.00	\$11,403.00	\$11,403.00
		2018	B18MC080010	\$28,291.27	\$28,291.27	\$28,291.27
	EN	2019	B19MC080010	\$65,660.68	\$65,660.68	\$65,660.68
		2020	B20MC080010	\$99,222.50	\$49,222.50	\$49,222.50
CDBG		2021	B21MC080010	\$46,395.05	\$46,395.05	\$46,395.05
		2010	B10MC080010	\$177,390.27	\$177,390.27	\$177,390.27
	LA	2011	B11MC080010	\$45,987.23	\$45,987.23	\$45,987.23
	LA	2012	B12MC080010	\$7,645.48	\$7,645.48	\$7,645.48
		2013	B13MC080010	\$18,004.52	\$18,004.52	\$18,004.52
Total	Total			\$500,000.00	\$450,000.00	\$450,000.00

Proposed Accomplishments

Housing Units : 81

Actual Accomplishments									
Number assisted:	Owner		Rent	Renter		Total	P	erson	
Number assisted:	Total	Hispanic	Total	Hispanic	Total	Hispanic	Total	Hispanic	
White:	0	0	0	0	0	0		0	
Black/African American:	0	0	0	0	0	0	0	0	
Asian:	0	0	0	0	0	0	0	0	
American Indian/Alaskan Native:	0	0	0	0	0	0	0	0	
Native Hawaiian/Other Pacific Islander:	0	0	0	0	0	0	0	0	
								Desei	10

PR03 - WESTMINSTER

Page: 19 of 23

A CONTRACT OF THE OFFICE	U.S. Department of Housing and Urban Development Office of Community Planning and Development Integrated Disbursement and Information System CDBG Activity Summary Report (GPR) for Program Year 2022 WESTMINSTER											19-Dec-2023 16:50 20
American Indian/Alaskan N	Vative & Wh	nite:		0	0	0	0	0	0	0	0	
Asian White:				0	0	0	0	0	0	0	0	
Black/African American &	White:			0	0	0	0	0	0	0	0	
American Indian/Alaskan M	Vative & Bla	nck/African A	American:	0	0	0	0	0	0	0	0	
Other multi-racial:				0	0	0	0	0	0	0	0	
Asian/Pacific Islander:				0	0	0	0	0	0	0	0	
Hispanic:				0	0	0	0	0	0	0	0	
Total:				0	0	0	0	0	0	ő	ŏ	
Female-headed Household	ds:			0		0		0				
Income Category:	Owner	Renter	Total	Person								
Extremely Low	0	0	0	0								
Low Mod	0	0	0	0								
Moderate	0	0	0	0								
Non Low Moderate	0	0	0	0								
Total	0	0	0	0								
Percent Low/Mod												

Annual Accomplishments

No data returned for this view. This might be because the applied filter excludes all data.

PR03 - WESTMINSTER

Page: 20 of 23



CDBG Activity Summary Report (GPR) for Program Year 2022 WESTMINSTER

Date: 19-Dec-2023 Time: 16:50 Page: 21

PGM Year:	2022				
Project:	0005 - Housing Preservation				
IDIS Activity:	1267 - Housing Lift - Westchester Apts Maiker Housing Partn	ers			
Status: Location:	Open 7240 Newton St Westminster, CO 80030-5252	Objective: Outcome: Matrix Code:	Provide decent affordable housing Sustainability Rehab; Multi-Unit Residential (14B)	National Objective:	LMH

Activity to prevent, prepare for, and respond to Coronavirus: No

Initial Funding Date: 07/27/2023

Description:

Housing Lift - Westchester Apts.- Maiker Housing Partners. The Westchester Apartments Housing LIFT grant will address outstanding structural and safety-needs for the property, including a new roof, new exterior decks, stairs and railings, and a new fire sprinkler system. Financing

	Fund Type	Grant Year	Grant	Funded Amount	Drawn In Program Year	Drawn Thru Program Year
		2017	B17MC080010	\$11,403.01	\$972.50	\$972.50
		2018	B18MC080010	\$28,291.27	\$0.00	\$0.00
	EN	2019	B19MC080010	\$65,660.68	\$0.00	\$0.00
		2020	B20MC080010	\$99,222.50	\$0.00	\$0.00
CDBG		2021	B21MC080010	\$46,395.04	\$0.00	\$0.00
		2010	B10MC080010	\$177,390.27	\$177,390.27	\$177,390.27
	LA	2011	B11MC080010	\$45,987.23	\$45,987.23	\$45,987.23
	LA	2012	B12MC080010	\$7,645.48	\$7,645.48	\$7,645.48
		2013	B13MC080010	\$18,004.52	\$18,004.52	\$18,004.52
Total	Total			\$500,000.00	\$250,000.00	\$250,000.00

Proposed Accomplishments

Housing Units: 20

Actual Accomplishments									
Number assisted:	Owner		Rente	Renter		Total	P	erson	
wumber assisted.	Total	Hispanic	Total	Hispanic	Total	Hispanic	Total	Hispanic	
White:	0	0	0	0	0	0		0	
Black/African American:	0	0	0	0	0	0	0	0	
Asian:	0	0	0	0	0	0	0	0	
American Indian/Alaskan Native:	0	0	0	0	0	0	0	0	

PR03 - WESTMINSTER

Page: 21 of 23

CAPER

A CONTRACT OF ANY OF AN	CDBG Activity Summary Report (GPR) for Program Year 2022											19-Dec-2023 16:50 22
Native Hawaiian/Other Pag	ific Islande	er:		0	0	0	0	0	0	0	0	
American Indian/Alaskan N	lative & Wh	nite:		0	0	0	0	0	0	0	0	
Asian White:				0	0	0	0	0	0	0	0	
Black/African American & V	White:			0	0	0	0	0	0	0	0	
American Indian/Alaskan N	lative & Bla	ack/African /	American:	0	0	0	0	0	0	0	0	
Other multi-racial:				0	0	0	0	0	0	0	0	
Asian/Pacific Islander:				0	0	0	0	0	0	0	0	
Hispanic:				0	0	0	0	0	0	0	0	
Total:				0	0	0	0	0	0	o	0	
Female-headed Household	is:			0		0		0				
Income Category:	Owner	Renter	Total	Person								
Extremely Low	0	0	0	0								
Low Mod	ő	ő	0	ő								
Moderate	0	ő	ő	0								
Non Low Moderate	0	0	0	0								
Total	0	ő	ő	0								
1.0104	0	0	0	0								

Percent Low/Mod Annual Accomplishments

No data returned for this view. This might be because the applied filter excludes all data.

PR03 - WESTMINSTER

Page: 22 of 23



U.S. Department of Housing and Urban Development Office of Community Planning and Development Integrated Disbursement and Information System CDBG Activity Summary Report (GPR) for Program Year 2022 WESTMINSTER

Date: 19-Dec-2023 Time: 16:50 Page: 23

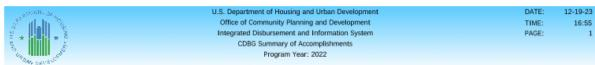
 Total Funded Amount:
 \$3,567,682.00

 Total Drawn Thru Program Year:
 \$1,672,651.81

 Total Drawn In Program Year:
 \$960,975.91

PR03 - WESTMINSTER

Page: 23 of 23



WESTMINSTER

Count of CDBG Activities with Disbursements by Activity Group & Matrix Code

			,,,				
Activity Group	Activity Category	Open Count	Open Activities Disbursed	Completed Count	Completed Activities Disbursed	Program Year Count	Total Activities Disbursed
Housing	Rehab; Single-Unit Residential (14A)	3	\$73,581.69	1	\$15,136.62	4	\$88,718.31
	Rehab; Multi-Unit Residential (14B)	2	\$700,000.00	0	\$0.00	2	\$700,000.00
	Total Housing	5	\$773,581.69	1	\$15,136.62	6	\$788,718.31
Public Facilities and Improvements	Neighborhood Facilities (03E)	1	\$5,821.15	1	\$0.00	2	\$5,821.15
	Sidewalks (03L)	0	\$0.00	1	\$14,119.26	1	\$14,119.26
	Total Public Facilities and Improvements	1	\$5,821.15	2	\$14,119.26	3	\$19,940.41
General Administration and	General Program Administration (21A)	1	\$98,960.06	1	\$8,264.51	2	\$107,224.57
Planning	Total General Administration and Planning	1	\$98,960.06	1	\$8,264.51	2	\$107,224.57
Grand Total		7	\$878,362.90	4	\$37,520.39	11	\$915,883.29

1

ASIGEN COR.	U.S. Department of Housing and Urban Development	DATE:	12-19-23
ան ու հետ հետ հետ	Office of Community Planning and Development	TIME:	16:55
94 (H)	Integrated Disbursement and Information System	PAGE:	2
	CDBG Summary of Accomplishments		
Bunna DEVESSION	Program Year: 2022		
5046 DEV/857			

WESTMINSTER

CDBG Sum of Actual Accomplishments by Activity Group and Accomplishment Type

Activity Group	Matrix Code	Accomplishment Type	Open Count Comp	leted Count	Program Year Totals
Housing	Rehab; Single-Unit Residential (14A)	Housing Units	34	22	56
	Rehab; Multi-Unit Residential (14B)	Housing Units	0	0	0
	Total Housing		34	22	56
Public Facilities and	Neighborhood Facilities (03E)	Public Facilities	7,625	7,625	15,250
Improvements	Sidewalks (03L)	Public Facilities	0	1,580	1,580
	Total Public Facilities and Improvemer	nts	7,625	9,205	16,830
Grand Total			7,659	9,227	16,886



U.S. Department of Housing and Urban Development Office of Community Planning and Development Integrated Disbursement and Information System CDBG Summary of Accomplishments Program Year: 2022

DATE: 12-19-23 TIME: PAGE: 16:55

3

WESTMINSTER

CDBG Beneficiaries by Racial / Ethnic Category

Housing-Non Housing	Race			Total Hispanic	
		Total Persons	Persons	Total Households	Households
Housing	White	0	0	36	8
	Black/African American	0	0	2	0
	Asian	0	0	1	0
	American Indian/Alaskan Native	0	0	1	0
	Asian & White	0	0	1	0
	Total Housing	0	0	41	8
Grand Total	White	0	0	36	8
	Black/African American	0	0	2	0
	Asian	0	0	1	0
	American Indian/Alaskan Native	0	0	1	0
	Asian & White	0	0	1	0
	Total Grand Total	0	0	41	8

Constant of the second		U.S. Department of Housing and Urban Developmen Office of Community Planning and Development Integrated Disbursement and Information System CDBG Summary of Accomplishments Program Year: 2022			DATE: TIME: PAGE:	12-19-23 16:55 4	
	WESTMINSTER						
		CDBG Beneficiaries by Income Category (Click here to view activities)					
	Income Levels	Owner Oc	cupied	Renter Occupied		Persons	
Housing	Extremely Low (<=30%)		15	0		0	
	Low (>30% and <=50%)		2	0		0	
	Mod (>50% and <=80%)		8	0		0	
	Total Low-Mod		25	0		0	
	Non Low-Mod (>80%)		0	0		0	
	Total Beneficiaries		25	0		0	

Office of Community Planning and Development	DATE:	12-19-23
U.S. Department of Housing and Urban Development	TIME:	9:44
🖓 🖈 📜 🖈 🗄 Integrated Disbursement and Information System	PAGE:	1
PR26 - CD8G Financial Summary Report		
Program Year 2022		
WESTMINSTER , CO		
PART I: SUMMARY OF CDBG RESOURCES		
01 UNEXPENDED COBG FUNDS AT END OF PREVIOUS PROGRAM YEAR	1,680,167.27	
02 ENTITLEMENT GRANT	609,723.00	
03 SURPLUS URBAN RENEWAL	0.00	
04. SECTION 108 GUARANTEED LOAN FUNDS	0.00	
DS CURRENT YEAR PROGRAM INCOME	0.00	
056 CURRENT YEAR SECTION 108 PROGRAM INCOME (FOR SI TYPE)	0.00	
05 FUNDS RETURNED TO THE LINE-OF-CREDIT	0.00	
05a FUNDS RETURNED TO THE LOCAL CDBG ACCOUNT	0.00	
07 ADJUSTMENT TO COMPUTE TOTAL AVAILABLE	0.00	
08 TOTAL AVAILABLE (SUM, LINES 01-07) PART II: SUMMARY OF CDBG EXPENDITURES	2,289,890.27	
PART II: SUMMARY OF COBG EXPENDITORS OF DISBURSEMENTS OTHER THAN SECTION 100 REPAYMENTS AND PLANNING/ADMINISTRATION	808.658.72	
09 DISJURDENTS OTHER THAN SET TOTAL ANOUNT SERVICES AND ELAWING BENEFIT	0.00	
11 ANOUT SUBJECT TO LOW MODE BRIEFT LINE 09 + LINE 101	808,658,72	
12 DISJURSED IN IDIS FOR PLANNING/ADMINISTRATION	107,224.57	
13 DISBURSED IN IDIS FOR SECTION 108 REPAYMENTS	0.00	
14 ADJUSTMENT TO COMPUTE TOTAL EXPENDITURES	0.00	
15 TOTAL EXPENDITURES (SUM, LINES 11-14)	915,883.29	
16 UNEXPENDED BALANCE (LINE 08 - LINE 15)	1,374,006.98	
PART III: LOWMOD BENEFIT THIS REPORTING PERIOD		
17 EXPENDED FOR LOW/MOD HOUSING IN SPECIAL AREAS	0.00	
18 EXPENDED FOR LOW/MOD MULTI-UNIT HOUSING	700,000.00	
19 DISBURSED FOR OTHER LOW/MOD ACTIVITIES	108,658.72	
20 ADJUSTMENT TO COMPUTE TOTAL LOW/MOD CREDIT	0.00	
21 TOTAL LOW/NOD CREDIT (SUM, LINES 17-20)	808,658.72	
22 PERCENT LOW/MOD CREDIT (LINE 21/LINE 11) LOW/MOD BENEFIT FOR MULTI-YEAR CERTIFICATIONS	100.00%	
23 PROGRAM YEARS(PY) COVERED IN CERTIFICATION	PY: 2022 PY: PY:	
25 FROM TOPROFT SOURCE IN CONTRACTOR SUBJECT TO LOWINGO BENEFIT CALCULATION	P1. 2022 P1. P1. 0.00	
25 CUMULATIVE EXPENDITURES BENEFITING LOW/WOO PERSONS	0.00	
26 PERCENT BENEFIT TO LOW/MOD PERSONS (LINE 25/LINE 24)	0.00%	
PART IV: PUBLIC SERVICE (PS) CAP CALCULATIONS		
27 DISBURSED IN IDIS FOR PUBLIC SERVICES	0.00	
28 PS UNLIQUIDATED OBLIGATIONS AT END OF CURRENT PROGRAM YEAR	0.00	
29 PS UNLIQUIDATED OBLIGATIONS AT END OF PREVIOUS PROGRAM YEAR	0.00	
30 ADJUSTMENT TO COMPUTE TOTAL PS OBLIGATIONS	0.00	
31 TOTAL PS OBLIGATIONS (LINE 27 + LINE 28 - LINE 29 + LINE 30)	0.00	
32 ENTITLEMENT GRANT	609,723.00	
33 PRIOR YEAR PROGRAM INCOME	0.00	
34 ADJUSTMENT TO COMPUTE TOTAL SUBJECT TO PS CAP 35 TOTAL SUBJECT TO PS CAP (SUM, LINES 32:34)	0.00	
35 TOTAL SUBJECT TO P3 CAP (SUM, LINES 32:54) 36 PERCENT FUNDS OBLIGATED FOR PS ACTIVITIES (LINE 31/LINE 35)	609,723.00 0.00%	
PART V: PLANNING OKING POR PART V: CONTRACTOR (PA) CAP	0.00%	
37 DISURSED IN IDIS FOR PLANNING/ADMINISTRATION	107,224.57	
SP A UNLIQUIDATED OBLIGATIONS AT END OF CURRENT PROGRAM YEAR	21,691,48	
39 PA UNLIQUIDATED OBLIGATIONS AT END OF PREVIOUS PROGRAM YEAR	11,910.05	
40 ADJUSTMENT TO COMPUTE TOTAL PA OBLIGATIONS	0.00	
41 TOTAL PA OBLIGATIONS (LINE 37 + LINE 38 + LINE 39 +LINE 40)	117,006.00	
42 ENTITLEMENT GRANT	609,723.00	
43 CURRENT YEAR PROGRAM INCOME	0.00	
44 ADJUSTMENT TO COMPUTE TOTAL SUBJECT TO PA CAP	0.00	
45 TOTAL SUBJECT TO PA CAP (SUM, LINES 42-44)	609,723.00	
46 PERCENT FUNDS OBLIGATED FOR PA ACTIVITIES (LINE 41/LINE 45)	19.19%	

Office of Community Planning and Development	DATE:	12-19-23
U.S. Department of Housing and Urban Development	TIME:	9:44
Integrated Disbursement and Information System	PAGE:	2
PR26 - CD8G Financial Summary Report		
Program Year 2022		
WESTMINSTER, CO		
	U.S. Department of Housing and Urban Development Integrated Disbursement and Information System PR26 - CDBG Financial Summary Report Program Year 2022	U.S. Department of Housing and Urban Development TIME: Integrated Disbursement and Information System PAGE: PR26 - CDBG Financial Summary Report Program Year 2022

LINE 17 DETAIL: ACTIVITIES TO CONSIDER IN DETERMINING THE AMOUNT TO ENTER ON LINE 17

No data returned for this view. This might be because the applied filter excludes all data.

LINE 18 DETAIL: ACTIVITIES TO CONSIDER IN DETERMINING THE AMOUNT TO ENTER ON LINE 18

Plan Year	IDIS Project	IDIS	Activity	Activity Name	Matrix Code	National Objective	Drawn Amount
2022	5	1266		Housing Lift - East Bay Senior Housing Brothers Redevelopment	148	LMH	\$450,000.00
2022	5	1267		Housing Lift - Westchester Apts Maiker Housing Partners	14B	LMH	\$250,000.00
					14B	Matrix Code	\$700,000.00
Total							\$700.000.00

LINE 19 DETAIL: ACTIVITIES INCLUDED IN THE COMPUTATION OF LINE 19

Plan Year	IDIS Project	IDIS Activity	Voucher Number	Activity Name	Matrix Code	National Objective	Drawn Amount
2022	7	1258	6712784	73rd and Lowell Community Event Space	03E	LMA	\$5,821.15
					03E	Matrix Code	\$5,821.15
2020	6	1257	6738647	Hooker Street - TOD Neighborhood-Pedestrian Improvements	03L	LMA	\$14,119.26
					03L	Matrix Code	\$14,119.26
2019	3	1251	6712784	Emergency and Essential Home Repair - Brothers Redevelopment Inc.	14A	LMH	\$5,677.64
2019	3	1251	6738647	Emergency and Essential Home Repair - Brothers Redevelopment Inc.	14A	LMH	\$9,458.98
2019	3	1252	6712784	Emergency and Essential Home Repair Program - Jefferson County Housing Authority	14A	LMH	\$5,787.60
2019	3	1252	6738647	Emergency and Essential Home Repair Program - Jefferson County Housing Authority	14A	LMH	\$16,000.80
2019	3	1252	6785392	Emergency and Essential Home Repair Program - Jefferson County Housing Authority	14A	LMH	\$7,999.20
2020	3	1262	6738647	Emergency and Essential Home Repair Program - Brothers Redevelopment, Inc	14A	LMH	\$22,113.16
2020	3	1262	6785392	Emergency and Essential Home Repair Program - Brothers Redevelopment, Inc	14A	LMH	\$21,680.93
					14A	Matrix Code	\$88,718.31
Total							\$108,658.72

LINE 27 DETAIL: ACTIVITIES INCLUDED IN THE COMPUTATION OF LINE 27

No data returned for this view. This might be because the applied filter excludes all data.

LINE 37 DETAIL: ACTIVITIES INCLUDED IN THE COMPUTATION OF LINE 37

Plan Year	IDIS Project	IDIS Activity	Voucher Number	Activity Name	Matrix Code	National Objective	Drawn Amount
2021	1	1261	6712784	2021 Program Administration	21A		\$8,114.51
2021	1	1261	6738647	2021 Program Administration	21A		\$150.00
2022	3	1264	6712784	2022 Program Administration	21A		\$12,826.35
2022	3	1264	6738647	2022 Program Administration	21A		\$20,974.74
2022	3	1264	6785392	2022 Program Administration	21A		\$39,881.05
2022	3	1264	6819182	2022 Program Administration	21A	_	\$25,277.92
					21A	Matrix Code	\$107,224.57
Total						_	\$107,224.57

CDBG-CV Reports (PR02, PR26)

IDIS - PR02		U.S. Department of Housing and Urban Development	DATE:	12-19-23
		Office of Community Planning and Development	TIME:	20:32
		Integrated Disbursement and Information System	PAGE:	1
		List of Activities By Program Year And Project		
		WESTMINSTER,CO		
REPORT FOR CPD PROGRAM:	ALL	CD8G		
PGM YR:	ALL			
	CARES Act Grants only			

		CARES ACT Grants only							
Plan Year	IDIS Project	Project	IDIS Activity ID	Activity Name	Activity Status	Program	Funded Amount	Draw Amount	Balance
2019	5	CV-Small Business Stabilization	1254	2019 Small Business Stabilization Program	Completed	CDBG	\$756,650.99	\$756,650.99	\$0.00
		Project Total					\$756,650.99	\$756,650.99	\$0.00
	7	CV-Food Security	1260	Growing Home Food Pantry Expansion	Completed	CDBG	\$21,853.18	\$21,853.18	\$0.00
		Project Total					\$21,853.18	\$21,853.18	\$0.00
	8	CV-Homeless Assistance	1259	Almost Home - Homeless Prevention	Completed	CDBG	\$94,702.83	\$94,702.83	\$0.00
		Project Total					\$94,702.83	\$94,702.83	\$0.00
	Program Total					CDBG	\$873,207.00	\$873,207.00	\$0.00
	2019 Total						\$873,207.00	\$873,207.00	\$0.00
Program Grand	1					CDBG	\$873,207.00	\$873,207.00	\$0.00
Grand Total							\$873,207.00	\$873,207.00	\$0.00

ADD/ENG OR	Office of Community Planning and Development	DATE:	12-19-23
al de la Carte de	U.S. Department of Housing and Urban Development	TIME:	20:34
	Integrated Disbursement and Information System	PAGE:	1
	PR26 - CDBG-CV Financial Summary Report		
	WESTMINSTER, CO		
HOAN DEVELO			

PART I: SUMMARY OF CDBG-CV RESOURCES	
1 CDBG-CV GRANT	873,207.00
02 FUNDS RETURNED TO THE LINE-OF-CREDIT	0.00
03 FUNDS RETURNED TO THE LOCAL CDBG ACCOUNT	0.00
04 TOTAL CDBG-CV FUNDS AWARDED	873.207.00
PART II: SUMMARY OF CDBG-CV EXPENDITURES	
05 DISBURSEMENTS OTHER THAN SECTION 108 REPAYMENTS AND PLANNING/ADMINISTRATION	873.207.00
06 DISBURSED IN IDIS FOR PLANNING/ADMINISTRATION	0.00
07 DISBURSED IN IDIS FOR SECTION 108 REPAYMENTS	0.00
08 TOTAL EXPENDITURES (SUM, LINES 05 - 07)	873,207.00
09 UNEXPENDED BALANCE (LINE 04 - LINES)	0.00
PART III: LOWMOD BENEFIT FOR THE CDBG-CV GRANT	
10 EXPENDED FOR LOW/MOD HOUSING IN SPECIAL AREAS	0.00
11 EXPENDED FOR LOW/MOD MULTI-UNIT HOUSING	0.00
12 DISBURSED FOR OTHER LOW/MOD ACTIVITIES	873,207.00
13 TOTAL LOW/MOD CREDIT (SUM, LINES 10 - 12)	873,207.00
14 AMOUNT SUBJECT TO LOW/MOD BENEFIT (LINE 05)	873,207.00
15 PERCENT LOW/MOD CREDIT (LINE 13/LINE 14)	100.00%
PART IV: PUBLIC SERVICE (PS) CALCULATIONS	
16 DISBURSED IN IDIS FOR PUBLIC SERVICES	94,702.83
17 CDBG-CV GRANT	873,207.00
18 PERCENT OF FUNDS DISBURSED FOR PS ACTIVITIES (LINE 16/LINE 17)	10.85%
PART V: PLANNING AND ADMINISTRATION (PA) CAP	
19 DISBURSED IN IDIS FOR PLANNING/ADMINISTRATION	0.00
20 CDBG-CV GRANT	873,207.00
21 PERCENT OF FUNDS DISBURSED FOR PA ACTIVITIES (LINE 19/LINE 20)	0.00%

NEW OF A	Office of Community Planning and Development	DATE:	12-19-23
	U.S. Department of Housing and Urban Development	TIME:	20:34
	Integrated Disbursement and Information System	PAGE:	2
	PR26 - CDBG-CV Financial Summary Report		
	WESTMINSTER, CO		
70AN DEVENO			

LINE 10 DETAIL: ACTIVITIES TO CONSIDER IN DETERMINING THE AMOUNT TO ENTER ON LINE 10

No data returned for this view. This might be because the applied filter excludes all data.

LINE 11 DETAIL: ACTIVITIES TO CONSIDER IN DETERMINING THE AMOUNT TO ENTER ON LINE 11

No data returned for this view. This might be because the applied filter excludes all data.

LINE 12 DETAIL: ACTIVITIES INCLUDED IN THE COMPUTATION OF LINE 12

Plan Year	IDIS Project	IDIS Activity	Voucher Number	Activity Name	Matrix Code	National Objective	Drawn Amount
2019	5	1254	6480155	2019 Small Business Stabilization Program	18A	LMJ	\$176,591.25
			6606508	2019 Small Business Stabilization Program	18A	LMJ	\$580,059.74
	7	1260	6606508	Growing Home Food Pantry Expansion	03E	LMA	\$21,853.18
	8	1259	6575818	Almost Home - Homeless Prevention	05Z	LMC	\$28,965.04
			6606508	Almost Home - Homeless Prevention	05Z	LMC	\$3,235.29
			6628889	Almost Home - Homeless Prevention	05Z	LMC	\$14,227.53
			6682377	Almost Home - Homeless Prevention	05Z	LMC	\$3,182.35
			6711703	Almost Home - Homeless Prevention	05Z	LMC	\$7,759.52
			6738182	Almost Home - Homeless Prevention	05Z	LMC	\$4,530.89
			6809821	Almost Home - Homeless Prevention	05Z	LMC	\$32,802.21
Total							\$873,207.00

LINE 16 DETAIL: ACTIVITIES INCLUDED IN THE COMPUTATION OF LINE 16

Plan Year	IDIS Project	IDIS Activity	Voucher Number	Activity Name	Matrix Code	National Objective	Drawn Amount
2019	8	1259	6575818	Almost Home - Homeless Prevention	05Z	LMC	\$28,965.04
			6606508	Almost Home - Homeless Prevention	05Z	LMC	\$3,235.29
			6628889	Almost Home - Homeless Prevention	05Z	LMC	\$14,227.53
			6682377	Almost Home - Homeless Prevention	05Z	LMC	\$3,182.35
			6711703	Almost Home - Homeless Prevention	05Z	LMC	\$7,759.52
			6738182	Almost Home - Homeless Prevention	05Z	LMC	\$4,530.89
			6809821	Almost Home - Homeless Prevention	05Z	LMC	\$32,802.21
Total							\$94,702.83

LINE 19 DETAIL: ACTIVITIES INCLUDED IN THE COMPUTATION OF LINE 19

No data returned for this view. This might be because the applied filter excludes all data.

Section 3 Report PY2022 Wesminster

and the second		U.S. Department of Housing and Urban Development	DATE:	12-19-2
		Office of Community Planning and Development	TIME:	20:3
* 111 *		Integrated Disbursement and Information System	PAGE:	
		Section 3 Report		
-464 ⁴⁰ E. ¹ 64 ¹ 095		FiGmA00Fice:		
	CDBG 2022			
	2022 This might be because the applied filter excludes all data.			
o data returned for this view. I	his might be because the applied litter excludes all data.			

State of	U.S. Department of Housing and Urban Development	DATE:	12-19-23
đ 🛙	Office of Community Planning and Development	TIME:	20:37
₹ * iI	Integrated Disbursement and Information System	PAGE:	2
2. III	Section 3 Report		
and D	FileAdOffice:		
	Section 3 Details By Program, Program Year & Activity		
No data	returned for this view. This might be because the applied filter excludes all data.		
Legend			
A	Outreach efforts to generate job applicants who are Public Housing Targeted Workers		
в	Outreach efforts to generate job applicants who are Other Funding Targeted Workers.		
с	Direct, on-the job training (including apprenticeships).		
D	Indirect training such as arranging for, contracting for, or paying tuition for, off-site training.		
E	Technical assistance to help Section 3 workers compete for jobs (e.g., resume assistance, coaching).		
F	Outreach efforts to identify and secure bids from Section 3 business concerns.		
G	Technical assistance to help Section 3 business concerns understand and bid on contracts.		
н	Division of contracts into smaller jobs to facilitate participation by Section 3 business concerns.		
	Provided or connected residents with assistance in seeking employment including: drafting resumes preparing for interviews, finding job opportunities, connecting residents to job placement services.		
J	Held one or more job fairs.		
к	Provided or connected residents with supportive services that can provide direct services or referrals.		
L	Provided or connected residents with supportive services that provide one or more of the following: work readiness health screenings, interview clothing, uniforms, test fees, transportation.		
м	Assisted residents with finding child care.		
N	Assisted residents to apply for/or attend community college or a four year educational institution.		
0	Assisted residents to apply for or attend vocational/technical training.		
P	Assisted residents to obtain financial literacy training and/or coaching.		
0	Bonding assistance, guaranties, or other efforts to support viable bids from Section 3 business concerns.		
R	Provided or connected residents with training on computer use or online technologies.		

whet	U.S. Department of Housing and Urban Development	DATE:	12-19-23
	Office of Community Planning and Development	TIME:	20:37
2+1	Integrated Disbursement and Information System	PAGE:	3
	Section 3 Report		
Alex C.	r. dah ²⁷ FileA Office :		
s	Promoting the use of a business registry designed to create opportunities for disadvantaged and small businesses.		
т	Outreach, engagement, or referrals with the state one-stop system, as designed in Section 121(e)(2) of the Workforce Innevation and Opportunity Act.		
U	Other		